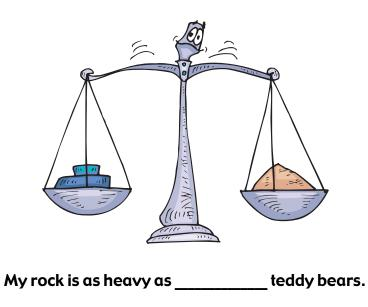


Name	Date

Center 1-Weight




Center 2–Size and Shapes

This string will fit around the widest part of my rock. (Tape string here.)

This is what my rock looks like when I trace it.

Center 3–Hardness

Check each item that scratches your rock.



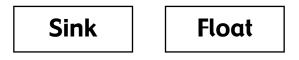
Center 4–Texture

The surface of my rock feels like this.

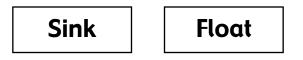


Center 5–Sink or Float

Predict what will happen to your rock when you place it in water. (Color in the box.)



What happened to your rock when you placed it in water? (Color in the box.)




Center 6–Shiny or Dull

The surface of my rock looks like this.



Center 7–Color

The color of my rock looks like this:



Be sure to draw any layers or multi-colored areas.