



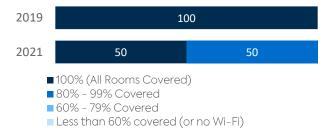
ASCENT ACADEMIES OF UTAH

WI-FI NETWORKS

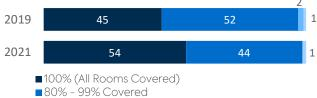
CHARTER FACTS

Wi-Fi Coverage Reported by Schools (%)

Charter Coverage




Statewide Coverage



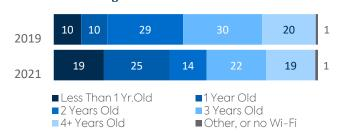
- 60% 39% Covered
- ■60% 79% Covered
- Less than 60% covered (or no Wi-Fi)

Age of Wi-Fi Access Points Reported by Schools (%)

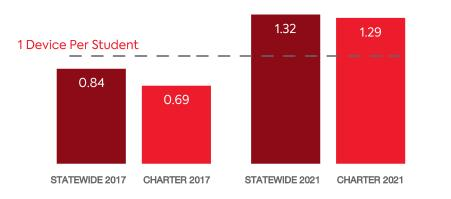
Charter Coverage



Statewide Coverage



COMPUTING DEVICES PER STUDENT




COMPUTING DEVICES USED IN SCHOOLS

	Student Use	Teacher/ Admin Use	Change in the # of Devices Since 2017	Percent Change Since 2017	Percent Change Statewide
DESKTOPS WINDOWS OS	8	0	+8	N/A	-30%
LAPTOPS WINDOWS OS	19	1	-125	-86%	112%
DESKTOPS MAC	19	0	+19	N/A	-25%
LAPTOPS MAC	120	156	+31	13%	3%
CHROMEBOOKS GOOGLE	2,124	15	+1,344	169%	126%
TABLETS WINDOWS	0	0	0	N/A	86%
TABLETS ANDROID	0	0	0	N/A	-23%
TABLETS IOS	435	127	+32	6%	21%
OTHER DÉVICES	0	0	0	N/A	-88%
ALL COMPUTING DEVICES	2,725	299	+1,309	76%	59%

MOBILE DEPLOYMENT

Wireless Device Policies at Schools (%)



- ■1:1 basis (students can take the devices home)
- ■1:1 basis (devices cannot be removed from school)
- Devices on a cart; only available for in-classroom use
- Devices only available for check-out (e.g. from the school library)
- ■No school-owned mobile devices; students can use personal devices
- No mobile device usage

FULL-TIME EQUIVALENT (FTE) TECHNICAL SUPPORT STAFF IN UTAH SCHOOLS

