



DAVINCI ACADEMY OF SCIENCE & THE ARTS

WI-FI NETWORKS

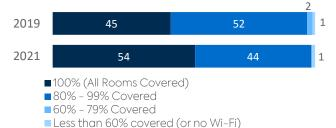
CHARTER FACTS

Wi-Fi Coverage Reported by Schools (%)

Charter Coverage




Statewide Coverage

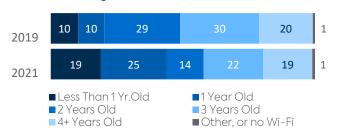


Age of Wi-Fi Access Points Reported by Schools (%)

Charter Coverage



Statewide Coverage



COMPUTING DEVICES PER STUDENT



COMPUTING DEVICES USED IN SCHOOLS

	Student Use	Teacher/ Admin Use	Change in the # of Devices Since 2017	Percent Change Since 2017	Percent Change Statewide
DESKTOPS WINDOWS OS	160	95	+40	19%	-30%
LAPTOPS WINDOWS OS	850	110	+400	71%	112%
DESKTOPS MAC	0	0	0	N/A	-25%
LAPTOPS MAC	0	0	0	N/A	3%
CHROMEBOOKS GOOGLE	900	120	+840	467%	126%
TABLETS WINDOWS	0	3	0	0%	86%
TABLETS ANDROID	80	30	+50	83%	-23%
TABLETS IOS	0	0	0	N/A	21%
OTHER DEVICES	0	0	0	N/A	-88%
ALL COMPUTING DEVICES	1,990	358	+1,330	131%	59%

MOBILE DEPLOYMENT

Wireless Device Policies at Schools (%)

STATE	39	22	37	1 1
CHARTER		100		

- ■1:1 basis (students can take the devices home)
- ■1:1 basis (devices cannot be removed from school)
- Devices on a cart; only available for in-classroom use
- Devices only available for check-out (e.g. from the school library)
- ■No school-owned mobile devices; students can use personal devices
- No mobile device usage

FULL-TIME EQUIVALENT (FTE) TECHNICAL SUPPORT STAFF IN UTAH SCHOOLS

