UTAH 2021 SCHOOL TECHNOLOGY INVENTORY



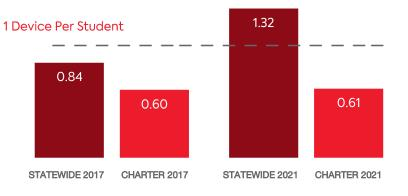


FRANKLIN DISCOVERY ACADEMY

CHARTER FACTS

ENROLLMENT)
NUMBER OF SCHOOLS1	
ESTIMATED % OF STUDENTS WITH INADEQUATE HOME INTERNET SERVICE	

COMPUTING DEVICES PER STUDENT

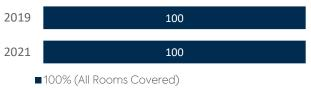


COMPUTING DEVICES USED IN SCHOOLS

Charter Coverage

WI-FI NETWORKS

Wi-Fi Coverage Reported by Schools (%)

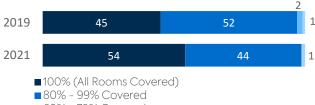


■ 80% - 99% Covered

60% - 79% Covered

Less than 60% covered (or no Wi-Fi)

Statewide Coverage

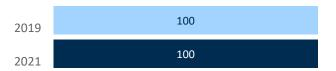


60% - 79% Covered

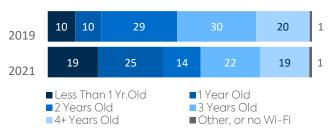
Less than 60% covered (or no Wi-Fi)

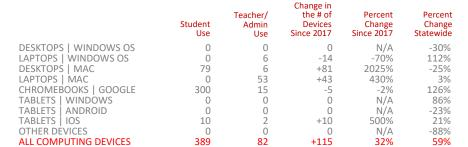
Age of Wi-Fi Access Points Reported by Schools (%)

Charter Coverage



Statewide Coverage





MOBILE DEPLOYMENT

Wireless Device Policies at Schools (%)

STATE	39	22	37	1 1
CHARTER		100		

■1:1 basis (students can take the devices home)

■ 1:1 basis (devices cannot be removed from school)

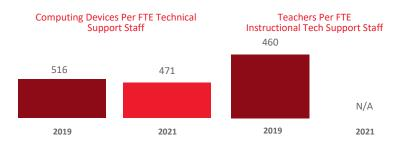
Devices on a cart; only available for in-classroom use

Devices only available for check-out (e.g. from the school library)

No school-owned mobile devices; students can use personal devices

■ No mobile device usage

FULL-TIME EQUIVALENT (FTE) TECHNICAL SUPPORT STAFF IN UTAH SCHOOLS



For more information, visit www.uen.org/digital-learning