UTAH 2021 SCHOOL TECHNOLOGY INVENTORY

GATEWAY PREPARATORY ACADEMY

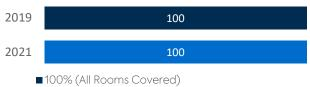
CHARTER FACTS

ENROLLMENT
NUMBER OF SCHOOLS1
ESTIMATED % OF STUDENTS WITH INADEQUATE HOME INTERNET SERVICE
INTERNET ACCESS SOLUTIONS OR SERVICE

WI-FI NETWORKS

Wi-Fi Coverage Reported by Schools (%)

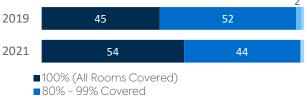
Charter Coverage



■ 80% - 99% Covered

- 60% 79% Covered
- Less than 60% covered (or no Wi-Fi)


Statewide Coverage



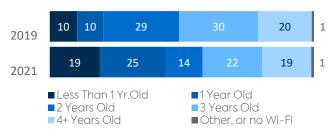
- 60% 79% Covered
- Less than 60% covered (or no Wi-Fi)

Age of Wi-Fi Access Points Reported by Schools (%)

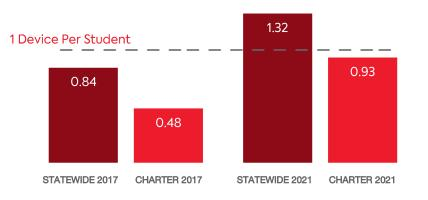
Charter Coverage



Statewide Coverage



COMPUTING DEVICES PER STUDENT



CONNECTED

NATION

COMPUTING DEVICES USED IN SCHOOLS

	Student Use	Teacher/ Admin Use	Change in the # of Devices Since 2017	Percent Change Since 2017	Percent Change Statewide
DESKTOPS WINDOWS OS	30	10	+6	18%	-30%
LAPTOPS WINDOWS OS	0	42	+7	20%	112%
DESKTOPS MAC	0	0	0	N/A	-25%
LAPTOPS MAC	0	2	-2	-50%	3%
CHROMEBOOKS GOOGLE	500	0	+210	72%	126%
TABLETS WINDOWS	0	0	0	N/A	86%
TABLETS ANDROID	0	0	0	N/A	-23%
TABLETS IOS	100	16	+88	314%	21%
OTHER DEVICES	0	0	0	N/A	-88%
ALL COMPUTING DEVICES	630	70	+309	79%	59%

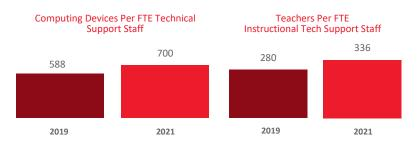
MOBILE DEPLOYMENT

Wireless Device Policies at Schools (%)

STATE	39	22	37	1 1
CHARTER		100		

- 1:1 basis (students can take the devices home)
- 1:1 basis (devices cannot be removed from school)
- Devices on a cart; only available for in-classroom use
- Devices only available for check-out (e.g. from the school library)
- No school-owned mobile devices; students can use personal devices
- No mobile device usage

FULL-TIME EQUIVALENT (FTE) TECHNICAL SUPPORT STAFF IN UTAH SCHOOLS



For more information, visit www.uen.org/digital-learning