



# LEGACY PREPARATORY ACADEMY

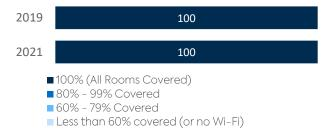
# 

## **WI-FI NETWORKS**

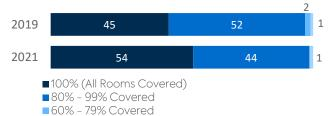
**CHARTER FACTS** 

Wi-Fi Coverage Reported by Schools (%)

#### **Charter Coverage**



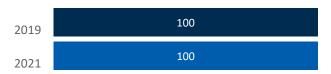
#### **Statewide Coverage**



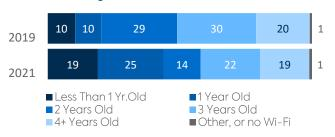
Age of Wi-Fi Access Points Reported by Schools (%)

Less than 60% covered (or no Wi-Fi)

#### **Charter Coverage**



#### **Statewide Coverage**



#### **COMPUTING DEVICES PER STUDENT**



## **COMPUTING DEVICES USED IN SCHOOLS**

	Student Use	Teacher/ Admin Use	Change in the # of Devices Since 2017	Percent Change Since 2017	Percent Change Statewide
DESKTOPS   WINDOWS OS	179	75	+117	85%	-30%
LAPTOPS   WINDOWS OS	49	76	+83	198%	112%
DESKTOPS   MAC	0	0	0	N/A	-25%
LAPTOPS   MAC	0	0	0	N/A	3%
CHROMEBOOKS   GOOGLE	1,328	0	+1,148	638%	126%
TABLETS   WINDOWS	0	0	0	N/A	86%
TABLETS   ANDROID	0	18	0	0%	-23%
TABLETS   IOS	31	5	+3	9%	21%
OTHER DEVICES	0	0	0	N/A	-88%
ALL COMPUTING DEVICES	1,587	174	+1,351	330%	59%

# **MOBILE DEPLOYMENT**

## Wireless Device Policies at Schools (%)

STATE	39	22	37	1 1		
CHARTER	50		50			

- ■1:1 basis (students can take the devices home)
- ■1:1 basis (devices cannot be removed from school)
- Devices on a cart; only available for in-classroom use
- Devices only available for check-out (e.g. from the school library)
- ■No school-owned mobile devices; students can use personal devices
- No mobile device usage

# FULL-TIME EQUIVALENT (FTE) TECHNICAL SUPPORT STAFF IN UTAH SCHOOLS

