# UTAH 2021 SCHOOL TECHNOLOGY

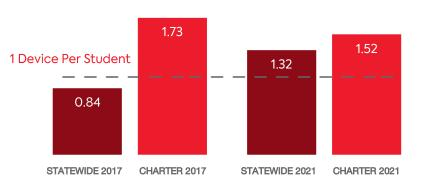
# MANA ACADEMY CHARTER SCHOOL

## **CHARTER FACTS**

**WI-FI NETWORKS** 

ENROLLMENT
NUMBER OF SCHOOLS1
ESTIMATED % OF STUDENTS WITH INADEQUATE HOME INTERNET SERVICE
% OF STUDENTS RECEIVING REMOTE INTERNET ACCESS SOLUTIONS OR SERVICE

# **COMPUTING DEVICES PER STUDENT**



CONNECTED

NATION

## **COMPUTING DEVICES USED IN SCHOOLS**

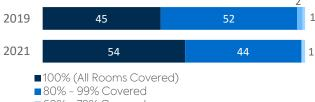
# 2019 100 2021 100 ■ 100% (All Rooms Covered)

Wi-Fi Coverage Reported by Schools (%)

- 80% 99% Covered
- 60% 79% Covered
- Less than 60% covered (or no Wi-Fi)

#### **Statewide Coverage**

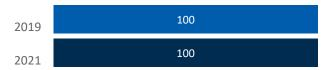
**Charter Coverage** 



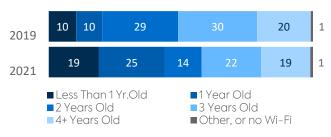
- 60% 79% Covered
- Less than 60% covered (or no Wi-Fi)

Age of Wi-Fi Access Points Reported by Schools (%)

#### **Charter Coverage**



#### Statewide Coverage



	Student Use	Admin Use	Devices Since 2017	Change Since 2017	Change Statewide
DESKTOPS   WINDOWS OS	5	8	0	0%	-30%
LAPTOPS   WINDOWS OS	0	40	+30	300%	112%
DESKTOPS   MAC	0	1	0	0%	-25%
LAPTOPS   MAC	0	2	0	0%	3%
CHROMEBOOKS   GOOGLE	520	5	+140	36%	126%
TABLETS   WINDOWS	0	0	0	N/A	86%
TABLETS   ANDROID	7	0	0	0%	-23%
TABLETS   IOS	5	0	0	0%	21%
OTHER DEVICES	0	0	0	N/A	-88%
ALL COMPUTING DEVICES	537	56	+170	40%	59%

Teacher/

Change in

the # of

Percent

Percent

# **MOBILE DEPLOYMENT**

#### Wireless Device Policies at Schools (%)

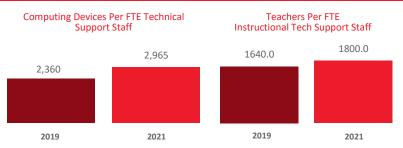
STATE	39	22	37	1 1
CHARTER		100		

- ■1:1 basis (students can take the devices home)
- 1:1 basis (devices cannot be removed from school)
- Devices on a cart; only available for in-classroom use

Devices only available for check-out (e.g. from the school library)

- No school-owned mobile devices; students can use personal devices
- No mobile device usage

#### FULL-TIME EQUIVALENT (FTE) TECHNICAL SUPPORT STAFF IN UTAH SCHOOLS



For more information, visit www.uen.org/digital-learning