



# NORTH DAVIS PREPARATORY ACADEMY

# 

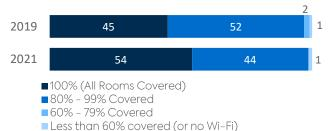
# **WI-FI NETWORKS**

Wi-Fi Coverage Reported by Schools (%)

#### **Charter Coverage**




## **Statewide Coverage**

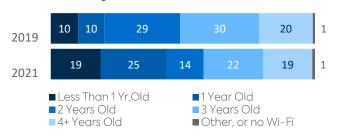


Age of Wi-Fi Access Points Reported by Schools (%)

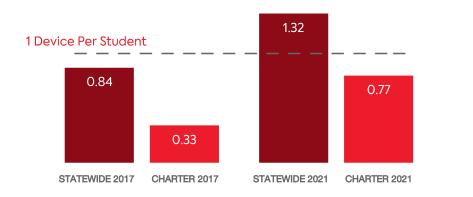
# **Charter Coverage**



#### **Statewide Coverage**



### **COMPUTING DEVICES PER STUDENT**



## **COMPUTING DEVICES USED IN SCHOOLS**

	Student Use	Teacher/ Admin Use	Change in the # of Devices Since 2017	Percent Change Since 2017	Percent Change Statewide
DESKTOPS   WINDOWS OS	4	18	-56	-72%	-30%
LAPTOPS   WINDOWS OS	90	46	-1	-1%	112%
DESKTOPS   MAC	0	0	0	N/A	-25%
LAPTOPS   MAC	30	13	-12	-22%	3%
CHROMEBOOKS   GOOGLE	487	0	+486	48600%	126%
TABLETS   WINDOWS	0	0	0	N/A	86%
TABLETS   ANDROID	20	0	+14	233%	-23%
TABLETS   IOS	130	75	+82	67%	21%
OTHER DEVICES	0	0	0	N/A	-88%
ALL COMPUTING DEVICES	761	152	+513	128%	59%

# **MOBILE DEPLOYMENT**

# Wireless Device Policies at Schools (%)

STATE	39	22	37	1 1
CHARTER		100		

- ■1:1 basis (students can take the devices home)
- ■1:1 basis (devices cannot be removed from school)
- Devices on a cart; only available for in-classroom use
- Devices only available for check-out (e.g. from the school library)
- No school-owned mobile devices; students can use personal devices
- No mobile device usage

# FULL-TIME EQUIVALENT (FTE) TECHNICAL SUPPORT STAFF IN UTAH SCHOOLS

