



# PACIFIC HERITAGE ACADEMY

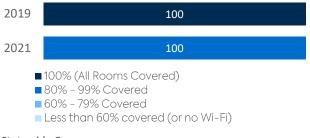
# 

# **WI-FI NETWORKS**

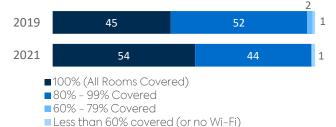
**CHARTER FACTS** 

Wi-Fi Coverage Reported by Schools (%)

#### **Charter Coverage**

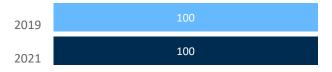


#### **Statewide Coverage**

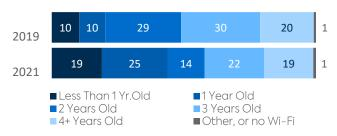


Age of Wi-Fi Access Points Reported by Schools (%)

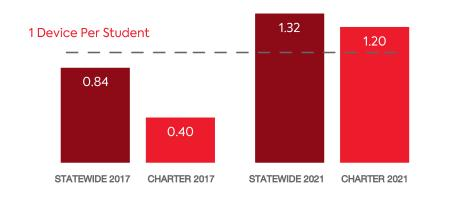
## **Charter Coverage**



#### **Statewide Coverage**



#### **COMPUTING DEVICES PER STUDENT**



### **COMPUTING DEVICES USED IN SCHOOLS**

	Student Use	Teacher/ Admin Use	Change in the # of Devices Since 2017	Percent Change Since 2017	Percent Change Statewide
DESKTOPS   WINDOWS OS	0	2	+2	N/A	-30%
LAPTOPS   WINDOWS OS	0	42	0	0%	112%
DESKTOPS   MAC	39	3	+42	N/A	-25%
LAPTOPS   MAC	0	3	0	0%	3%
CHROMEBOOKS   GOOGLE	270	2	+152	127%	126%
TABLETS   WINDOWS	0	0	0	N/A	86%
TABLETS   ANDROID	66	7	+40	121%	-23%
TABLETS   IOS	6	2	+8	N/A	21%
OTHER DEVICES	4	0	+4	N/A	-88%
ALL COMPUTING DEVICES	385	61	+248	125%	59%

# **MOBILE DEPLOYMENT**

## Wireless Device Policies at Schools (%)

STATE	39	22	37	1 1
CHARTER		100		

- ■1:1 basis (students can take the devices home)
- ■1:1 basis (devices cannot be removed from school)
- Devices on a cart; only available for in-classroom use
- Devices only available for check-out (e.g. from the school library)
- ■No school-owned mobile devices; students can use personal devices
- No mobile device usage

# FULL-TIME EQUIVALENT (FTE) TECHNICAL SUPPORT STAFF IN UTAH SCHOOLS

