



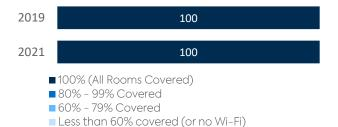
PARADIGM HIGH SCHOOL

WI-FI NETWORKS

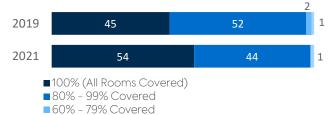
CHARTER FACTS

Wi-Fi Coverage Reported by Schools (%)

Charter Coverage




Statewide Coverage



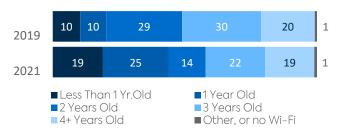
Age of Wi-Fi Access Points Reported by Schools (%)

Less than 60% covered (or no Wi-Fi)

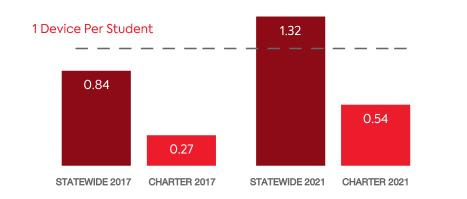
Charter Coverage



Statewide Coverage



COMPUTING DEVICES PER STUDENT



COMPUTING DEVICES USED IN SCHOOLS

	Student Use	Teacher/ Admin Use	Change in the # of Devices Since 2017	Percent Change Since 2017	Percent Change Statewide
DESKTOPS WINDOWS OS	40	10	0	0%	-30%
LAPTOPS WINDOWS OS	20	40	0	0%	112%
DESKTOPS MAC	0	1	+1	N/A	-25%
LAPTOPS MAC	0	1	0	0%	3%
CHROMEBOOKS GOOGLE	85	8	0	0%	126%
TABLETS WINDOWS	0	0	0	N/A	86%
TABLETS ANDROID	0	0	0	N/A	-23%
TABLETS IOS	0	0	0	N/A	21%
OTHER DEVICES	80	7	+87	N/A	-88%
ALL COMPUTING DEVICES	225	67	+88	43%	59%

MOBILE DEPLOYMENT

Wireless Device Policies at Schools (%)

STATE	39	22	37	1 1
CHARTER		100		

- ■1:1 basis (students can take the devices home)
- ■1:1 basis (devices cannot be removed from school)
 - Devices on a cart; only available for in-classroom use
 - Devices only available for check-out (e.g. from the school library)
 - No school-owned mobile devices; students can use personal devices
 - No mobile device usage

FULL-TIME EQUIVALENT (FTE) TECHNICAL SUPPORT STAFF IN UTAH SCHOOLS

