UTAH 2021 SCHOOL TECHNOLOGY





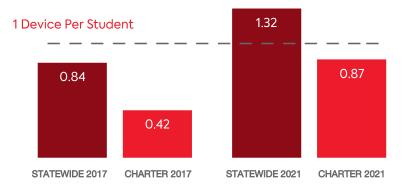
PROMONTORY SCHOOL OF EXPEDITIONARY LEARNING

CHARTER FACTS

WI-FI NETWORKS

ENROLLMENT 447
NUMBER OF SCHOOLS1
ESTIMATED % OF STUDENTS WITH INADEQUATE HOME INTERNET SERVICE
% OF STUDENTS RECEIVING REMOTE INTERNET ACCESS SOLUTIONS OR SERVICE

COMPUTING DEVICES PER STUDENT



COMPUTING DEVICES USED IN SCHOOLS

2019 100 2021 100 ■ 100% (All Rooms Covered)

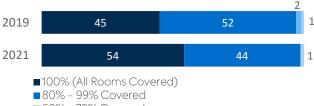
■ 80% - 99% Covered

Wi-Fi Coverage Reported by Schools (%)

- 60% 79% Covered
- Less than 60% covered (or no Wi-Fi)

Statewide Coverage

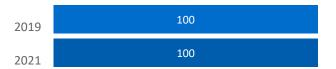
Charter Coverage



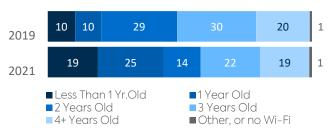
- 60% 79% Covered
- Less than 60% covered (or no Wi-Fi)

Age of Wi-Fi Access Points Reported by Schools (%)

Charter Coverage



Statewide Coverage



	Student Use	Teacher/ Admin Use	the # of Devices Since 2017	Percent Change Since 2017	Percent Change Statewide
DESKTOPS WINDOWS OS	2	0	-61	-97%	-30%
LAPTOPS WINDOWS OS	31	50	0	0%	112%
DESKTOPS MAC	0	0	0	N/A	-25%
LAPTOPS MAC	1	7	+5	167%	3%
CHROMEBOOKS GOOGLE	248	14	+193	280%	126%
TABLETS WINDOWS	0	0	0	N/A	86%
TABLETS ANDROID	19	0	-6	-24%	-23%
TABLETS IOS	90	4	+80	571%	21%
OTHER DEVICES	0	0	0	N/A	-88%
ALL COMPUTING DEVICES	391	75	+211	83%	59%

Teeler

Change in

.

MOBILE DEPLOYMENT

Wireless Device Policies at Schools (%)

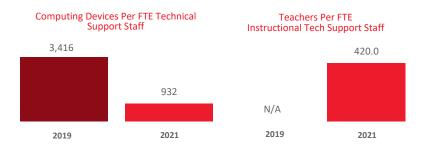
STATE	39	22	37	1	1
CHARTER		100			

- ■1:1 basis (students can take the devices home)
- 1:1 basis (devices cannot be removed from school)
- Devices on a cart; only available for in-classroom use

Devices only available for check-out (e.g. from the school library)

- No school-owned mobile devices; students can use personal devices
- No mobile device usage

FULL-TIME EQUIVALENT (FTE) TECHNICAL SUPPORT STAFF IN UTAH SCHOOLS



For more information, visit www.uen.org/digital-learning