



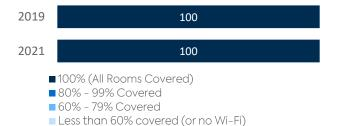
PROVIDENCE HALL

WI-FI NETWORKS

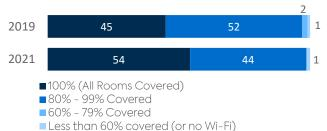
CHARTER FACTS

Wi-Fi Coverage Reported by Schools (%)

Charter Coverage




Statewide Coverage

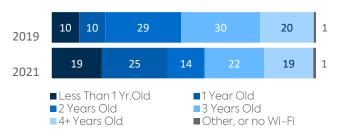


Age of Wi-Fi Access Points Reported by Schools (%)

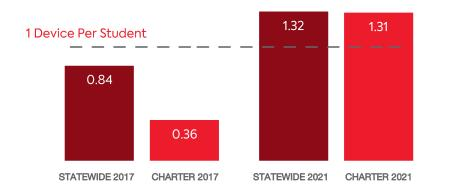
Charter Coverage



Statewide Coverage



COMPUTING DEVICES PER STUDENT



COMPUTING DEVICES USED IN SCHOOLS

	Student Use	Teacher/ Admin Use	Change in the # of Devices Since 2017	Percent Change Since 2017	Percent Change Statewide
DESKTOPS WINDOWS OS	0	5	+5	N/A	-30%
LAPTOPS WINDOWS OS	0	0	0	N/A	112%
DESKTOPS MAC	20	18	+4	12%	-25%
LAPTOPS MAC	554	209	+264	53%	3%
CHROMEBOOKS GOOGLE	1,691	0	+1,351	397%	126%
TABLETS WINDOWS	0	0	0	N/A	86%
TABLETS ANDROID	7	0	+7	N/A	-23%
TABLETS IOS	359	109	+391	508%	21%
OTHER DEVICES	58	0	+58	N/A	-88%
ALL COMPUTING DEVICES	2,689	341	+2,080	219%	59%

MOBILE DEPLOYMENT

Wireless Device Policies at Schools (%)

STATE	39	22	37	1 1
CHARTER		100		

- ■1:1 basis (students can take the devices home)
- ■1:1 basis (devices cannot be removed from school)
- Devices on a cart; only available for in-classroom use
- Devices only available for check-out (e.g. from the school library)
- ■No school-owned mobile devices; students can use personal devices
- No mobile device usage

FULL-TIME EQUIVALENT (FTE) TECHNICAL SUPPORT STAFF IN UTAH SCHOOLS

