UTAH 2021 SCHOOL TECHNOLOGY INVENTORY



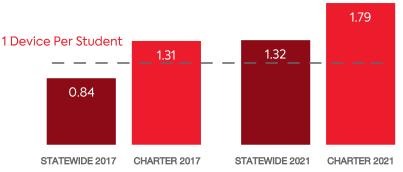


QUEST ACADEMY

CHARTER FACTS

ENROLLMENT
NUMBER OF SCHOOLS1
ESTIMATED % OF STUDENTS WITH INADEQUATE HOME INTERNET SERVICE
% OF STUDENTS RECEIVING REMOTE INTERNET ACCESS SOLUTIONS OR SERVICE

COMPUTING DEVICES PER STUDENT

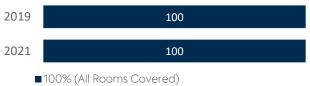


COMPUTING DEVICES USED IN SCHOOLS

Wi-Fi Coverage Reported by Schools (%)

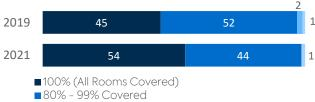
WI-FI NETWORKS

Charter Coverage



- 80% 99% Covered
- 60% 79% Covered
- Less than 60% covered (or no Wi-Fi)


Statewide Coverage



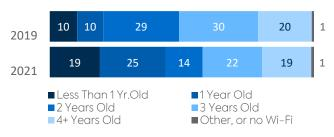
- 60% 79% Covered
- Less than 60% covered (or no Wi-Fi)

Age of Wi-Fi Access Points Reported by Schools (%)

Charter Coverage



Statewide Coverage



Change in Teacher/ Percent Percent the # of Student Admin Devices Change Change Use Use Since 2017 Since 2017 Statewide DESKTOPS | WINDOWS OS 0 0 Ω N/A -30% LAPTOPS | WINDOWS OS 5 -102 -95% 112% DESKTOPS | MAC 0 29 -22 -43% -25% LAPTOPS | MAC 297 101 +8 2% 3% CHROMEBOOKS | GOOGLE 1.113 0 +813 271% 126% TABLETS | WINDOWS 0 0 N/A 86%

2

101

239

Ω

0

-68

+629

0%

-12%

N/A

44%

-23%

21%

-88%

59%

6

391

1.807

MOBILE DEPLOYMENT

ANDROID

ALL COMPUTING DEVICES

TABLETS

TABLETS | IOS

OTHER DEVICES

Wireless Device Policies at Schools (%)

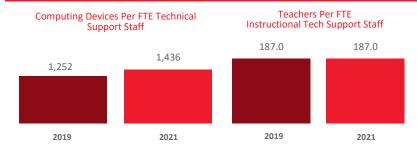
STATE	39	22	37	1 1
CHARTER		100		

- ■1:1 basis (students can take the devices home)
- 1:1 basis (devices cannot be removed from school)
- Devices on a cart; only available for in-classroom use

Devices only available for check-out (e.g. from the school library)

- No school-owned mobile devices; students can use personal devices
- No mobile device usage

FULL-TIME EQUIVALENT (FTE) TECHNICAL SUPPORT STAFF IN UTAH SCHOOLS



For more information, visit www.uen.org/digital-learning