### UTAH 2021 SCHOOL TECHNOLOGY INVENTORY



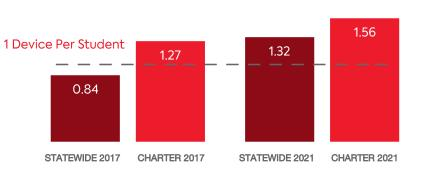
## **REAL SALT LAKE ACADEMY HIGH SCHOOL**

#### **CHARTER FACTS**

**WI-FI NETWORKS** 

ENROLLMENT	)
NUMBER OF SCHOOLS	
ESTIMATED % OF STUDENTS WITH INADEQUATE HOME INTERNET SERVICE	5
% OF STUDENTS RECEIVING REMOTE INTERNET ACCESS SOLUTIONS OR SERVICE	)

#### COMPUTING DEVICES PER STUDENT



#### COMPUTING DEVICES USED IN SCHOOLS

# Charter Coverage 2019 100

Wi-Fi Coverage Reported by Schools (%)



- 100% (All Rooms Covered)
- 80% 99% Covered
- 60% 79% Covered
- Less than 60% covered (or no Wi-Fi)

#### Statewide Coverage

2021

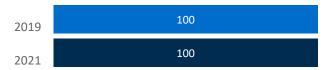


100

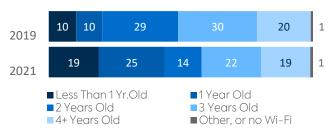
- ■60% 79% Covered
- Less than 60% covered (or no Wi-Fi)

Age of Wi-Fi Access Points Reported by Schools (%)

#### **Charter Coverage**



#### Statewide Coverage



	Student Use	Teacher/ Admin Use	Change in the # of Devices Since 2017	Percent Change Since 2017	Percent Change Statewide
DESKTOPS   WINDOWS OS	22	5	0	0%	-30%
LAPTOPS   WINDOWS OS	30	1	+30	3000%	112%
DESKTOPS   MAC	5	0	0	0%	-25%
LAPTOPS   MAC	15	0	0	0%	3%
CHROMEBOOKS   GOOGLE	350	18	+187	103%	126%
TABLETS   WINDOWS	0	0	0	N/A	86%
TABLETS ANDROID	0	0	0	N/A	-23%
TABLETS   IOS	2	3	+2	67%	21%
OTHER DEVICES	0	0	0	N/A	-88%
ALL COMPLITING DEVICES	474	27	+219	94%	59%

#### **MOBILE DEPLOYMENT**

#### Wireless Device Policies at Schools (%)

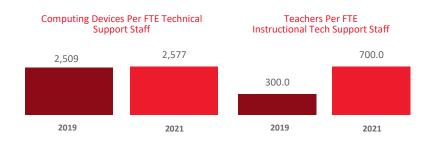
STATE	39	22	37	<b>1</b> 1
CHARTER		100		

- 1:1 basis (students can take the devices home)
- ■1:1 basis (devices cannot be removed from school)
- Devices on a cart; only available for in-classroom use

Devices only available for check-out (e.g. from the school library)

- No school-owned mobile devices; students can use personal devices
- No mobile device usage

#### FULL-TIME EQUIVALENT (FTE) TECHNICAL SUPPORT STAFF IN UTAH SCHOOLS



For more information, visit www.uen.org/digital-learning