UTAH 2021 SCHOOL TECHNOLOGY INVENTORY

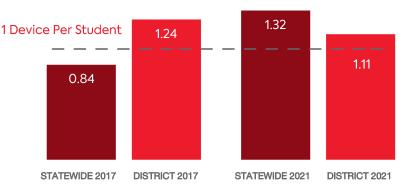


BEAVER COUNTY SCHOOL DISTRICT

DISTRICT FACTS

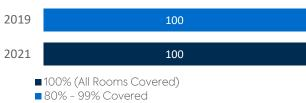
ENROLLMENT1,526
NUMBER OF SCHOOLS
ESTIMATED % OF STUDENTS WITH INADEQUATE HOME INTERNET SERVICE1.4% % OF STUDENTS RECEIVING REMOTE
INTERNET ACCESS SOLUTIONS OR SERVICE

COMPUTING DEVICES PER STUDENT



District Coverage

WI-FI NETWORKS



60% - 79% Covered

Less than 60% covered (or no Wi-Fi)

Wi-Fi Coverage Reported by Schools (%)


Statewide Coverage



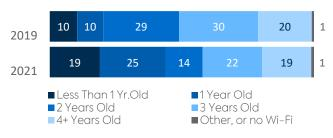
- 60% 79% Covered
- Less than 60% covered (or no Wi-Fi)

Age of Wi-Fi Access Points Reported by Schools (%)

District Coverage



Statewide Coverage



COMPUTING DEVICES USED IN SCHOOLS

	Student Use	Teacher/ Admin Use	the # of Devices Since 2017	Percent Change Since 2017	Percent Change Statewide
DESKTOPS WINDOWS OS	130	119	+31	14%	-30%
LAPTOPS WINDOWS OS	0	14	+2	17%	112%
DESKTOPŚ MAC	3	2	-33	-87%	-25%
LAPTOPS MAC	0	2	-1	-33%	3%
CHROMEBOOKS GOOGLE	1,526	177	+136	9%	126%
TABLETS WINDOWS	0	0	0	N/A	86%
TABLETS ANDROID	0	0	-266	-100%	-23%
TABLETS IOS	35	65	-1	-1%	21%
OTHER DEVICES	0	0	-135	-100%	-88%
ALL COMPUTING DEVICES	1,694	379	-267	-11%	59%

Change in

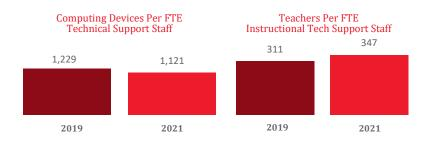
MOBILE DEPLOYMENT

Wireless Device Policies at Schools (%)

STATE	39	22	37	1 1
DISTRICT		100		

- 1:1 basis (students can take the devices home)
- 1:1 basis (devices cannot be removed from school)
- Devices on a cart; only available for in-classroom use
- Devices only available for check-out (e.g. from the school library)
- No school-owned mobile devices; students can use personal devices
- No mobile device usage

FULL-TIME EQUIVALENT (FTE) TECHNICAL SUPPORT STAFF IN UTAH SCHOOLS



For more information, visit www.uen.org/digital-learning