



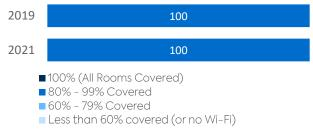
# JUAB SCHOOL DISTRICT

# 

# **WI-FI NETWORKS**

Wi-Fi Coverage Reported by Schools (%)

#### **District Coverage**



#### **Statewide Coverage**




- 600/ - 3976 Covered

■60% - 79% Covered

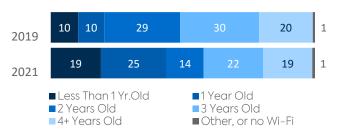
Less than 60% covered (or no Wi-Fi)

## Age of Wi-Fi Access Points Reported by Schools (%)

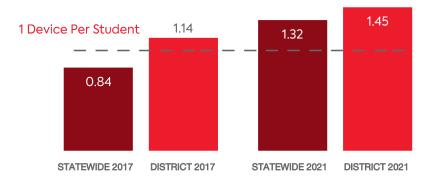
### **District Coverage**



#### **Statewide Coverage**



#### **COMPUTING DEVICES PER STUDENT**



# **COMPUTING DEVICES USED IN SCHOOLS**

	Student Use	Teacher/ Admin Use	Change in the # of Devices Since 2017	Percent Change Since 2017	Percent Change Statewide
DESKTOPS   WINDOWS OS	91	6	+28	41%	-30%
LAPTOPS   WINDOWS OS	30	8	+21	124%	112%
DESKTOPS   MAC	354	22	-56	-13%	-25%
LAPTOPS   MAC	29	261	+11	4%	3%
CHROMEBOOKS   GOOGLE	505	0	+266	111%	126%
TABLETS   WINDOWS	0	0	0	N/A	86%
TABLETS   ANDROID	0	0	0	N/A	-23%
TABLETS   IOS	2,889	215	+763	33%	21%
OTHER DEVICES	0	0	0	N/A	-88%
ALL COMPUTING DEVICES	3,898	512	+1,033	31%	59%

# **MOBILE DEPLOYMENT**

# Wireless Device Policies at Schools (%)

STATE	39	22	37 1	1
DISTRICT	40	20	40	

- ■1:1 basis (students can take the devices home)
- ■1:1 basis (devices cannot be removed from school)
- Devices on a cart; only available for in-classroom use
- Devices only available for check-out (e.g. from the school library)
- No school-owned mobile devices; students can use personal devices
- No mobile device usage

# FULL-TIME EQUIVALENT (FTE) TECHNICAL SUPPORT STAFF IN UTAH SCHOOLS

