UTAH 2021 SCHOOL TECHNOLOGY



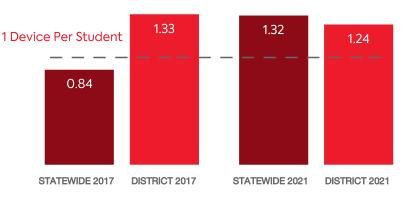


KANE COUNTY SCHOOL DISTRICT

DISTRICT FACTS

ENROLLMENT1,378
NUMBER OF SCHOOLS
ESTIMATED % OF STUDENTS WITH INADEQUATE HOME INTERNET SERVICE4.1% % OF STUDENTS RECEIVING REMOTE
INTERNET ACCESS SOLUTIONS OR SERVICE

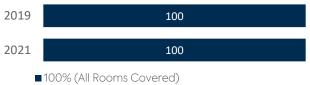
COMPUTING DEVICES PER STUDENT



Wi-Fi Coverage Reported by Schools (%)

District Coverage

WI-FI NETWORKS



- 80% 99% Covered
- 60% 79% Covered
- Less than 60% covered (or no Wi-Fi)

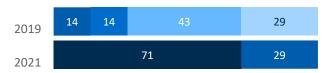
Statewide Coverage



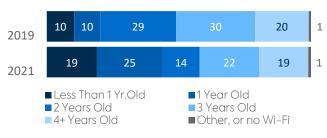
- 60% 79% Covered
- Less than 60% covered (or no Wi-Fi)

Age of Wi-Fi Access Points Reported by Schools (%)

District Coverage



Statewide Coverage



COMPUTING DEVICES USED IN SCHOOLS

	Student Use	Teacher/ Admin Use	Change in the # of Devices Since 2017	Percent Change Since 2017	Percent Change Statewide
DESKTOPS WINDOWS OS	179	132	-62	-17%	-30%
LAPTOPS WINDOWS OS	2	11	+1	8%	112%
DESKTOPS MAC	13	3	-14	-47%	-25%
LAPTOPS MAC	0	0	0	N/A	3%
CHROMEBOOKS GOOGLE	1,491	73	+163	12%	126%
TABLETS WINDOWS	0	0	0	N/A	86%
TABLETS ANDROID	0	0	0	N/A	-23%
TABLETS IOS	20	34	-5	-8%	21%
OTHER DEVICES	0	0	-30	-100%	-88%
ALL COMPUTING DEVICES	1,705	253	+53	3%	59%

MOBILE DEPLOYMENT

Wireless Device Policies at Schools (%)

STATE	39	22		37	1	1
DISTRICT	29		71			
	1 basis (students ca		· ·			

1:1 basis (devices cannot be removed from school)

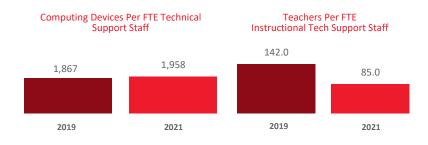
Devices on a cart; only available for in-classroom use

Devices only available for check-out (e.g. from the school library)

No school-owned mobile devices; students can use personal devices

■ No mobile device usage

FULL-TIME EQUIVALENT (FTE) TECHNICAL SÙPPORT STÀFF IN UTAH SCHOOLS



For more information, visit www.uen.org/digital-learning