



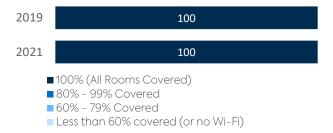
OGDEN CITY SCHOOL DISTRICT

WI-FI NETWORKS

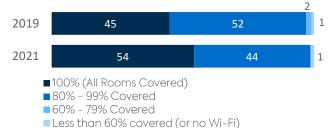
DISTRICT FACTS

Wi-Fi Coverage Reported by Schools (%)

District Coverage




Statewide Coverage

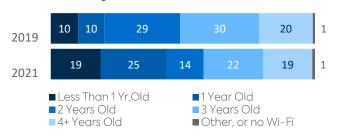


Age of Wi-Fi Access Points Reported by Schools (%)

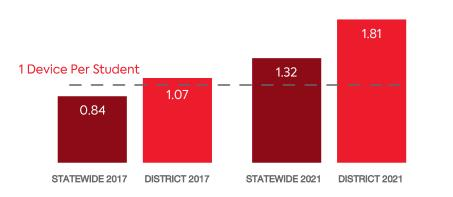
District Coverage



Statewide Coverage



COMPUTING DEVICES PER STUDENT



COMPUTING DEVICES USED IN SCHOOLS

	Student Use	Teacher/ Admin Use	Change in the # of Devices Since 2017	Percent Change Since 2017	Percent Change Statewide
DESKTOPS WINDOWS OS	632	1,304	-2,564	-57%	-30%
LAPTOPS WINDOWS OS	293	640	-209	-18%	112%
DESKTOPS MAC	7	0	-55	-89%	-25%
LAPTOPS MAC	0	8	0	0%	3%
CHROMEBOOKS GOOGLE	17,399	136	+11,845	208%	126%
TABLETS WINDOWS	0	0	-6	-100%	86%
TABLETS ANDROID	0	0	0	N/A	-23%
TABLETS IOS	360	199	-1,137	-67%	21%
OTHER DEVICES	0	0	-55	-100%	-88%
ALL COMPUTING DEVICES	18,691	2,287	+7,819	59%	59%

MOBILE DEPLOYMENT

Wireless Device Policies at Schools (%)



- ■1:1 basis (students can take the devices home)
- ■1:1 basis (devices cannot be removed from school)
- Devices on a cart; only available for in-classroom use
- Devices only available for check-out (e.g. from the school library)
- No school-owned mobile devices; students can use personal devices
- No mobile device usage

FULL-TIME EQUIVALENT (FTE) TECHNICAL SUPPORT STAFF IN UTAH SCHOOLS

