UTAH 2021 SCHOOL TECHNOLOGY INVENTORY



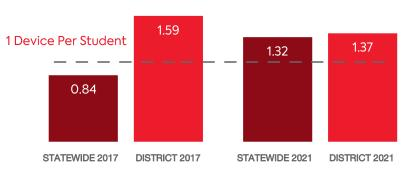


PIUTE COUNTY SCHOOL DISTRICT

DISTRICT FACTS

ENROLLMENT
NUMBER OF SCHOOLS
ESTIMATED % OF STUDENTS WITH INADEQUATE HOME INTERNET SERVICE2.3% % OF STUDENTS RECEIVING REMOTE
INTERNET ACCESS SOLUTIONS OR SERVICE

COMPUTING DEVICES PER STUDENT

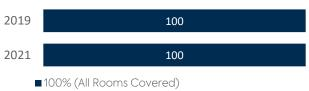


COMPUTING DEVICES USED IN SCHOOLS

District Coverage

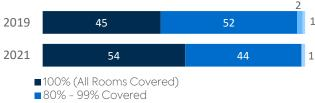
Wi-Fi Coverage Reported by Schools (%)

WI-FI NETWORKS



- 80% 99% Covered
- 60% 79% Covered
- Less than 60% covered (or no Wi-Fi)


Statewide Coverage



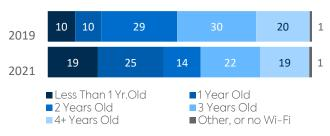
- 60% 79% Covered
- Less than 60% covered (or no Wi-Fi)

Age of Wi-Fi Access Points Reported by Schools (%)

District Coverage



Statewide Coverage



	Student Use	Teacher/ Admin Use	the # of Devices Since 2017	Change Since 2017	Change Statewide
DESKTOPS WINDOWS OS	0	0	0	N/A	-30%
LAPTOPS WINDOWS OS	0	0	-1	-100%	112%
DESKTOPS MAC	49	32	-12	-13%	-25%
LAPTOPS MAC	106	8	+42	58%	3%
CHROMEBOOKS GOOGLE	157	0	+13	9%	126%
TABLETS WINDOWS	0	0	0	N/A	86%
TABLETS ANDROID	0	0	0	N/A	-23%
TABLETS IOS	107	34	-108	-43%	21%
OTHER DEVICES	0	0	0	N/A	-88%
ALL COMPUTING DEVICES	419	74	-66	-12%	59%

Teeler

Change in

.

MOBILE DEPLOYMENT

Wireless Device Policies at Schools (%)

STATE	39	22	37	1 1
DISTRICT	33		67	
			、 、	

■ 1:1 basis (students can take the devices home)

■ 1:1 basis (devices cannot be removed from school)

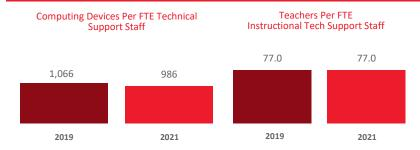
Devices on a cart; only available for in-classroom use

Devices only available for check-out (e.g. from the school library)

No school-owned mobile devices; students can use personal devices

■No mobile device usage

FULL-TIME EQUIVALENT (FTE) TECHNICAL SUPPORT STAFF IN UTAH SCHOOLS



For more information, visit www.uen.org/digital-learning