



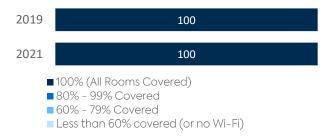
TOOELE COUNTY SCHOOL DISTRICT

WI-FI NETWORKS

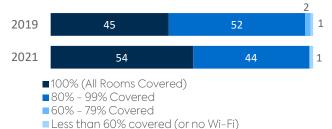
DISTRICT FACTS

Wi-Fi Coverage Reported by Schools (%)

District Coverage



Statewide Coverage

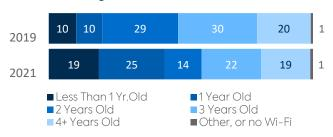


Age of Wi-Fi Access Points Reported by Schools (%)

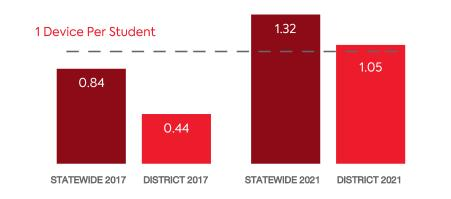
District Coverage



Statewide Coverage



COMPUTING DEVICES PER STUDENT



COMPUTING DEVICES USED IN SCHOOLS

	Student Use	Teacher/ Admin Use	Change in the # of Devices Since 2017	Percent Change Since 2017	Percent Change Statewide
DESKTOPS WINDOWS OS	3,184	1,137	+262	6%	-30%
LAPTOPS WINDOWS OS	3,786	115	+778	25%	112%
DESKTOPS MAC	128	16	-25	-15%	-25%
LAPTOPS MAC	171	26	+87	79%	3%
CHROMEBOOKS GOOGLE	14,905	14,397	+29,185	24944%	126%
TABLETS WINDOWS	0	0	-3	-100%	86%
TABLETS ANDROID	246	0	+246	N/A	-23%
TABLETS IOS	1,519	214	+611	54%	21%
OTHER DEVICES	46	14	50	500%	-88%
ALL COMPUTING DEVICES	23,985	15,919	+31,191	358%	59%

MOBILE DEPLOYMENT

Wireless Device Policies at Schools (%)

STATE	39	22	37	1 1
DISTRICT		100		

- ■1:1 basis (students can take the devices home)
- ■1:1 basis (devices cannot be removed from school)
- Devices on a cart; only available for in-classroom use
- Devices only available for check-out (e.g. from the school library)
- No school-owned mobile devices; students can use personal devices
- No mobile device usage

FULL-TIME EQUIVALENT (FTE) TECHNICAL SUPPORT STAFF IN UTAH SCHOOLS

