



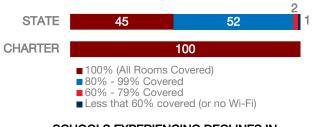
# John Hancock Charter School

## **CHARTER FACTS**

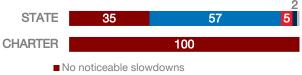
Area Population	N/A
Enrollment	159
Number of Schools	1
Urban or Rural	Urban
Median Household Income	N/A
Poverty Rate	N/A

### **WI-FI NETWORKS**

#### WI-FI COVERAGE REPORTED BY SCHOOLS (%)

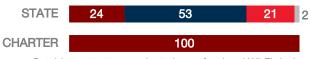


#### SCHOOLS EXPERIENCING DECLINES IN WI-FI SERVICE SPEEDS DURING SCHOOLTIME (%)



- Slowdowns occur less than 10% of the time
- Slowdowns occur 10% 20% of the time
- Slowdowns occur more than 20% of the time Other, or no Wi-Fi

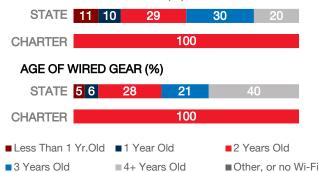
#### HOW SCHOOL WI-FI NETWORKS WERE DESIGNED



- Outside contractor conducted a professional Wi-Fi design
- In-house expert conducted a professional Wi-Fi design
- Wi-Fi network was not professionally designed
- Other network design choice, or no Wi-Fi

### NETWORK GEAR IN SCHOOLS

#### AGE OF WIRELESS GEAR (%)



## **COMPUTING DEVICES PER STUDENT**



# COMPUTING DEVICES USED IN SCHOOLS

	Student Use	Teacher/ Admin Use	Change in the # of Devices Since 2017	Percent Change Since 2017
Desktops   Windows OS	0	1	0	0%
Laptops   Windows OS	0	0	-1	-100%
Desktops   Mac	24	2	0	0%
Laptops   Mac	24	18	-6	-13%
Chromebooks   Google	144	0	72	100%
Tablets   Windows	0	0	0	N/A
Tablets   Android	0	0	0	N/A
Tablets   IOS	48	12	0	0%

## MOBILE DEPLOYMENT

CHARTER

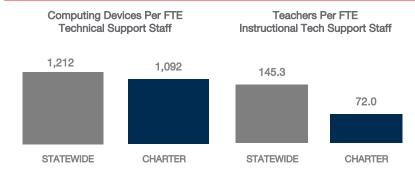
#### WIRELESS DEVICE POLICIES AT SCHOOLS (%)

				< 1
STATE	9	21	67	2 <1

100

- 1:1 basis (students can take the devices home)
- 1:1 basis (devices cannot be removed from school)
- Devices on a cart; only available for in-classroom use
- Devices only available for check-out (e.g. from the school library)
- No school-owned mobile devices; students can use personal devices
- No mobile device usage

### FULL-TIME EQUIVALENT (FTE) TECHNICAL SUPPORT STAFF IN UTAH SCHOOLS



2020 Utah School Technology Inventory

For more information, visit www.uen.org/digital-learning