

# Agenda

### Welcome & Introductions

Blackboard Team and roles

### **Utah Education Network Introductions**

Team and roles

### Ally Implementation Process

Steps, timeline and strategy, support

Next Steps and Q&A

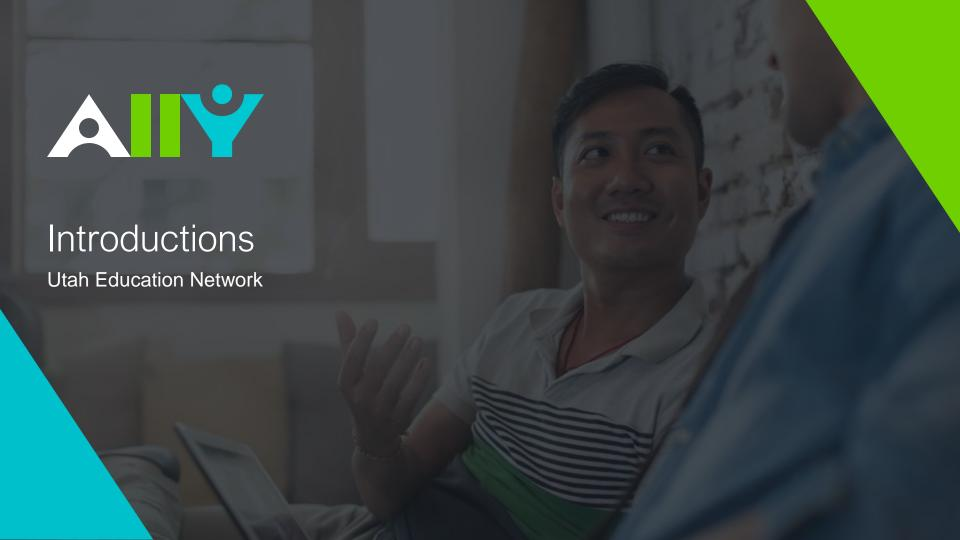
## Welcome and Introductions

Brandi Johnson
Project Manager

Corey Ray
Technical Consultant

Zach Adda Sr. Technical Consultant

Nicolaas Matthijs Ally Product Manager Justin Coquillard (J.C.)
Account Executive



# Ally Implementation Process



#### Kick-off call

Discuss timeline and roll-out strategy



### **Technical Integration**

- · API token setup and communication
- Live Events configuration
- · Ally user interface configuration



### Ally Overview Training Session

Provides a detailed overview of Ally's features and the integration into your LMS



### Institutional Report Training Session

Provides an in-depth review of your institutional report data

# Ally Instructor Training



### Remote Training-Delivered in Blackboard Collaborate

**Level 1** - This workshop lasts three hours, and may be delivered in 1 three-hour or two 1.5-hour Blackboard Collaborate sessions.

**Level 2 -** This workshop is delivered using Blackboard Collaborate in one 1.5-hour session.

### Workshop Content



Level 1. Using Blackboard Ally to Create and Maintain Accessible Online Resources
Designed to provide a thorough introduction to the concept of accessibility, this robust
synchronous course offers an in-depth look at accessibility issues and solutions in online
learning. Participants will explore crucial barriers to accessibility, and experience first-hand
how assistive technologies enable learners with disabilities to take full advantage of
educational materials.

#### Level 2. Using Blackboard Ally to Enhance Accessibility

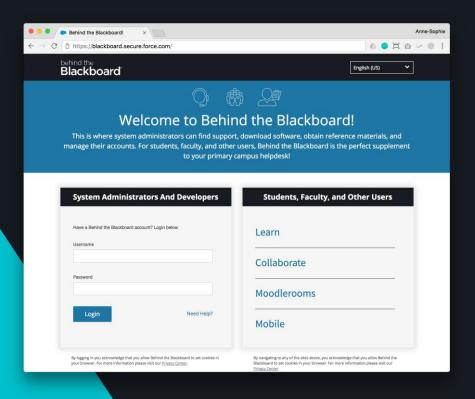
Designed with the experienced user in mind, this more streamlined and compact course takes a higher-level overview of accessibility issues, and focuses on the benefits provided by Blackboard Ally



#### Who Should Attend

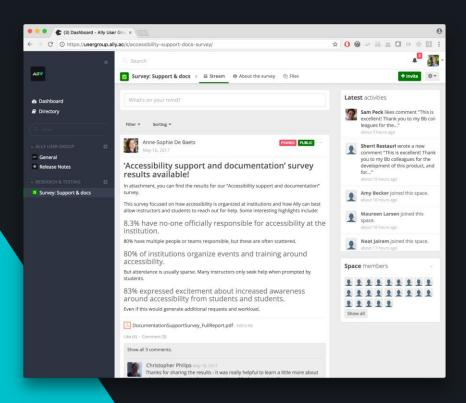
Course instructors, course designers, administrators, and support personnel who wish to learn more about using Ally to support accessibility.

# Ally Support



- Your Project Manager is the primary point of contact during the implementation process.
- Once the implementation has been completed, support will be provided through the 'Behind the Blackboard' support portal.

# Ally User Group



- Receive updates about Blackboard Ally
- Participate in UX research, usability testing, early access, etc.

Sign up at: <a href="https://usergroup.ally.ac">https://usergroup.ally.ac</a>



## Blackboard



Making course content accessible