

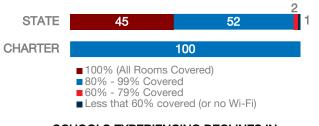


American Leadership Academy

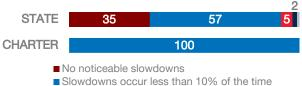
Area Population	N/A
Enrollment	1,772
Number of Schools	1
Urban or Rural	Urban
Median Household Income	N/A
Poverty Rate	N/A

WI-FI NETWORKS

WI-FI COVERAGE REPORTED BY SCHOOLS (%)

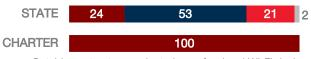


SCHOOLS EXPERIENCING DECLINES IN WI-FI SERVICE SPEEDS DURING SCHOOLTIME (%)



- Slowdowns occur 10% 20% of the time
- Slowdowns occur more than 20% of the time Other, or no Wi-Fi

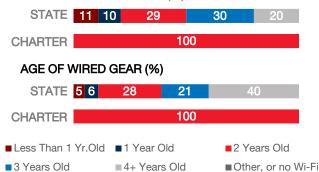
HOW SCHOOL WI-FI NETWORKS WERE DESIGNED



- Outside contractor conducted a professional Wi-Fi design
- In-house expert conducted a professional Wi-Fi design
- Wi-Fi network was not professionally designed
- Other network design choice, or no Wi-Fi

NETWORK GEAR IN SCHOOLS

AGE OF WIRELESS GEAR (%)



COMPUTING DEVICES PER STUDENT



COMPUTING DEVICES USED IN SCHOOLS

	Student Use	Teacher/ Admin Use	Change in the # of Devices Since 2017	Percent Change Since 2017
Desktops Windows OS	84	45	0	0%
Laptops Windows OS	650	130	315	68%
Desktops Mac	52	4	-1	-2%
Laptops Mac	0	10	0	0%
Chromebooks Google	360	2	-62	-15%
Tablets Windows	0	0	-38	-100%
Tablets Android	0	0	0	N/A
Tablets IOS	210	6	0	0%

MOBILE DEPLOYMENT

CHARTER

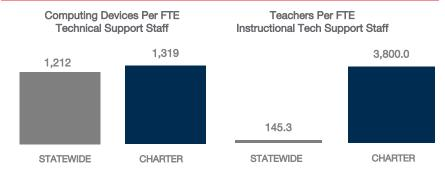
WIRELESS DEVICE POLICIES AT SCHOOLS (%)

				<1
STATE	9	21	67	<mark>2</mark> <1

100

- 1:1 basis (students can take the devices home)
- 1:1 basis (devices cannot be removed from school)
- Devices on a cart; only available for in-classroom use
- Devices only available for check-out (e.g. from the school library)
- No school-owned mobile devices; students can use personal devices
- No mobile device usage

FULL-TIME EQUIVALENT (FTE) TECHNICAL SUPPORT STAFF IN UTAH SCHOOLS



2020 Utah School Technology Inventory

For more information, visit www.uen.org/digital-learning