



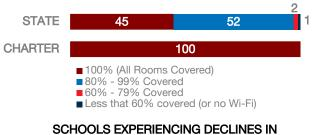
Athlos Academy of Utah

CHARTER FACTS

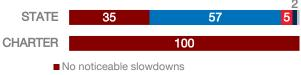
Area Population	N/A
Enrollment	840
Number of Schools	1
Urban or Rural	Rural
Median Household Income	N/A
Poverty Rate	N/A

WI-FI NETWORKS

WI-FI COVERAGE REPORTED BY SCHOOLS (%)

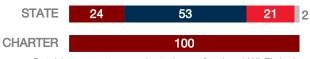


WI-FI SERVICE SPEEDS DURING SCHOOLTIME (%)



- Slowdowns occur less than 10% of the time Slowdowns occur 10% - 20% of the time
- Slowdowns occur more than 20% of the time
- Other, or no Wi-Fi

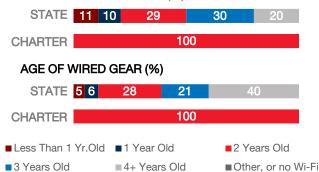
HOW SCHOOL WI-FI NETWORKS WERE DESIGNED



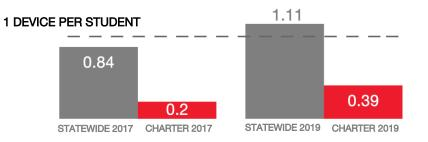
- Outside contractor conducted a professional Wi-Fi design
- In-house expert conducted a professional Wi-Fi design
- Wi-Fi network was not professionally designed
- Other network design choice, or no Wi-Fi

NETWORK GEAR IN SCHOOLS

AGE OF WIRELESS GEAR (%)



COMPUTING DEVICES PER STUDENT



COMPUTING DEVICES USED IN SCHOOLS

	Student Use	Teacher/ Admin Use	Change in the # of Devices Since 2017	Percent Change Since 2017
Desktops Windows OS	90	2	30	48%
Laptops Windows OS	40	60	0	0%
Desktops Mac	0	0	0	N/A
Laptops Mac	0	0	0	N/A
Chromebooks Google	60	0	50	500%
Tablets Windows	0	0	0	N/A
Tablets Android	15	0	0	0%
Tablets IOS	122	7	83	180%

MOBILE DEPLOYMENT

CHARTER

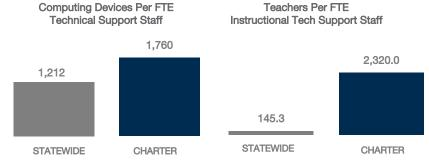
WIRELESS DEVICE POLICIES AT SCHOOLS (%)

				<1
STATE	9	21	67	2 <1

100

- 1:1 basis (students can take the devices home)
- 1:1 basis (devices cannot be removed from school)
- Devices on a cart; only available for in-classroom use
- Devices only available for check-out (e.g. from the school library)
- No school-owned mobile devices; students can use personal devices
- No mobile device usage

FULL-TIME EQUIVALENT (FTE) TECHNICAL SUPPORT STAFF IN UTAH SCHOOLS **Teachers Per FTE**



2020 Utah School Technology Inventory

For more information, visit www.uen.org/digital-learning