



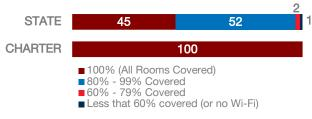
Guadalupe School

CHARTER FACTS

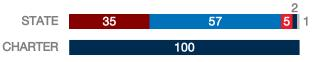
Area Population N/A **Enrollment** 425 **Number of Schools** Urban or Rural Urban Median Household Income N/A **Poverty Rate** N/A

WI-FI NETWORKS

WI-FI COVERAGE REPORTED BY SCHOOLS (%)



SCHOOLS EXPERIENCING DECLINES IN WI-FI SERVICE SPEEDS DURING SCHOOLTIME (%)



- No noticeable slowdowns
- Slowdowns occur less than 10% of the time
- Slowdowns occur 10% 20% of the time
- Slowdowns occur more than 20% of the time
- Other, or no Wi-Fi

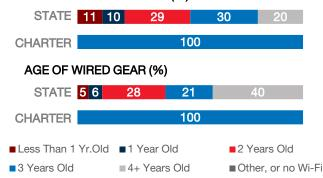
HOW SCHOOL WI-FI NETWORKS WERE DESIGNED



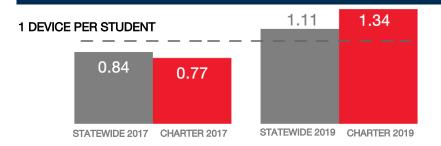
- Outside contractor conducted a professional Wi-Fi design
- In-house expert conducted a professional Wi-Fi design
- Wi-Fi network was not professionally designed
- Other network design choice, or no Wi-Fi

NETWORK GEAR IN SCHOOLS

AGE OF WIRELESS GEAR (%)



COMPUTING DEVICES PER STUDENT




COMPUTING DEVICES USED IN SCHOOLS

	Student Use	Teacher/ Admin Use	Change in the # of Devices Since 2017	Percent Change Since 2017
Desktops Windows OS	26	48	24	48%
Laptops Windows OS	196	40	161	215%
Desktops Mac	0	0	0	N/A
Laptops Mac	0	0	0	N/A
Chromebooks Google	198	0	-82	-29%
Tablets Windows	0	0	0	N/A
Tablets Android	150	9	150	1667%
Tablets IOS	0	0	0	N/A

MOBILE DEPLOYMENT

WIRELESS DEVICE POLICIES AT SCHOOLS (%)



- 1:1 basis (devices cannot be removed from school)
- Devices on a cart; only available for in-classroom use
- Devices only available for check-out (e.g. from the school library)
- No school-owned mobile devices; students can use personal devices
- No mobile device usage

FULL-TIME EQUIVALENT (FTE) TECHNICAL SUPPORT STAFF IN UTAH SCHOOLS

