



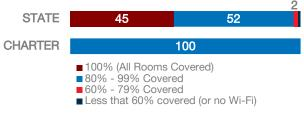
# **Roots Charter High School**

# DISTRICT FACTS

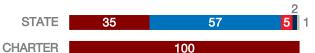
Area Population	N/A
Enrollment	197
Number of Schools	1
Urban or Rural	Urban
Median Household Income	N/A
Poverty Rate	N/A

## WI-FI NETWORKS

#### WI-FI COVERAGE REPORTED BY SCHOOLS (%)



# SCHOOLS EXPERIENCING DECLINES IN WI-FI SERVICE SPEEDS DURING SCHOOLTIME (%)



- No noticeable slowdowns
- Slowdowns occur less than 10% of the time
- Slowdowns occur 10% 20% of the time
- Slowdowns occur more than 20% of the time
- Other, or no Wi-Fi

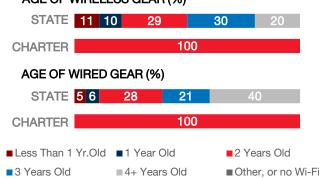
#### HOW SCHOOL WI-FI NETWORKS WERE DESIGNED



- Outside contractor conducted a professional Wi-Fi design
- In-house expert conducted a professional Wi-Fi design
- Wi-Fi network was not professionally designed
- Other network design choice, or no Wi-Fi

# **NETWORK GEAR IN SCHOOLS**

# AGE OF WIRELESS GEAR (%)



# **COMPUTING DEVICES PER STUDENT**



## COMPUTING DEVICES USED IN SCHOOLS

	Student Use	Teacher/ Admin Use	Change in the # of Devices Since 2017	Percent Change Since 2017
Desktops   Windows OS	0	0	0	N/A
Laptops   Windows OS	0	0	0	N/A
Desktops   Mac	0	0	0	N/A
Laptops   Mac	0	20	1	5%
Chromebooks   Google	110	10	0	0%
Tablets   Windows	0	0	0	N/A
Tablets   Android	0	0	0	N/A
Tablets   IOS	2	1	2	200%

## MOBILE DEPLOYMENT

### WIRELESS DEVICE POLICIES AT SCHOOLS (%)



- Devices only available for check-out (e.g. from the school library)
- No school-owned mobile devices; students can use personal devices
- No mobile device usage

# FULL-TIME EQUIVALENT (FTE) TECHNICAL SUPPORT STAFF IN UTAH SCHOOLS

