



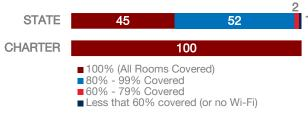
Salt Lake Arts Academy

CHARTER FACTS

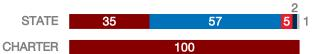
Area Population	N/A
Enrollment	408
Number of Schools	1
Urban or Rural	Urban
Median Household Income	N/A
Poverty Rate	N/A

WI-FI NETWORKS

WI-FI COVERAGE REPORTED BY SCHOOLS (%)




SCHOOLS EXPERIENCING DECLINES IN WI-FI SERVICE SPEEDS DURING SCHOOLTIME (%)



- No noticeable slowdowns
- Slowdowns occur less than 10% of the time
- Slowdowns occur 10% 20% of the time
- Slowdowns occur more than 20% of the time
- Other, or no Wi-Fi

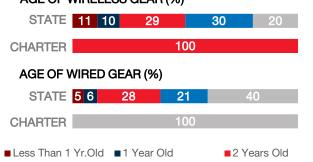
HOW SCHOOL WI-FI NETWORKS WERE DESIGNED



- Outside contractor conducted a professional Wi-Fi design
- In-house expert conducted a professional Wi-Fi design
- Wi-Fi network was not professionally designed
- Other network design choice, or no Wi-Fi

NETWORK GEAR IN SCHOOLS

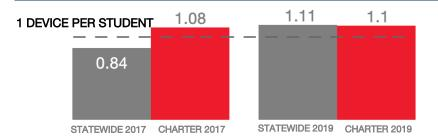
AGE OF WIRELESS GEAR (%)



■4+ Years Old

Other, or no Wi-Fi

COMPUTING DEVICES PER STUDENT

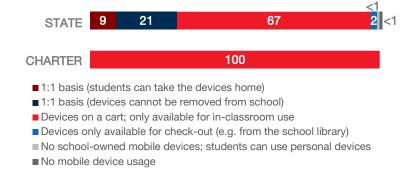


COMPUTING DEVICES USED IN SCHOOLS

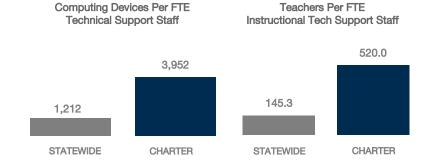
	Student Use	Teacher/ Admin Use	Change in the # of Devices Since 2017	Percent Change Since 2017
Desktops Windows OS	0	3	1	50%
Laptops Windows OS	0	0	0	N/A
Desktops Mac	25	10	0	0%
Laptops Mac	0	25	0	0%
Chromebooks Google	400	0	25	7%
Tablets Windows	0	0	0	N/A
Tablets Android	0	0	0	N/A
Tablets IOS	25	5	0	0%

MOBILE DEPLOYMENT

WIRELESS DEVICE POLICIES AT SCHOOLS (%)



FULL-TIME EQUIVALENT (FTE) TECHNICAL SUPPORT STAFF IN UTAH SCHOOLS



■3 Years Old