



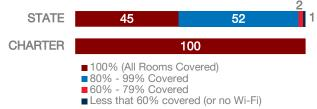
### Soldier Hollow Charter School

# CHARTER FACTS

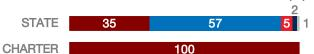
Area Population N/A
Enrollment 315
Number of Schools 1
Urban or Rural Rural
Median Household Income N/A
Poverty Rate N/A

## WI-FI NETWORKS

#### WI-FI COVERAGE REPORTED BY SCHOOLS (%)




## SCHOOLS EXPERIENCING DECLINES IN WI-FI SERVICE SPEEDS DURING SCHOOLTIME (%)



- No noticeable slowdowns
- Slowdowns occur less than 10% of the time
- Slowdowns occur 10% 20% of the time
- Slowdowns occur more than 20% of the time
- Other, or no Wi-Fi

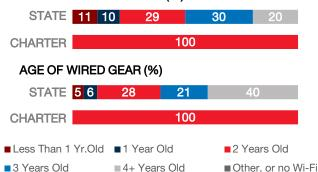
#### HOW SCHOOL WI-FI NETWORKS WERE DESIGNED



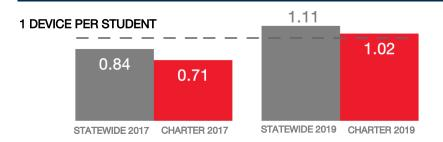
- Outside contractor conducted a professional Wi-Fi design
- In-house expert conducted a professional Wi-Fi design
- Wi-Fi network was not professionally designed
- Other network design choice, or no Wi-Fi

### **NETWORK GEAR IN SCHOOLS**

#### AGE OF WIRELESS GEAR (%)



## **COMPUTING DEVICES PER STUDENT**

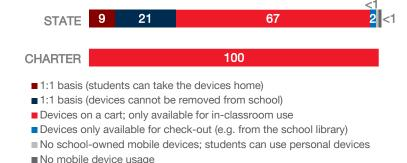


#### COMPUTING DEVICES USED IN SCHOOLS

	Student Use	Teacher/ Admin Use	Change in the # of Devices Since 2017	Percent Change Since 2017
Desktops   Windows OS	0	6	0	0%
Laptops   Windows OS	94	19	0	0%
Desktops   Mac	0	0	0	N/A
Laptops   Mac	0	0	0	N/A
Chromebooks   Google	188	0	99	111%
Tablets   Windows	0	0	0	N/A
Tablets   Android	0	0	0	N/A
Tablets   IOS	40	5	0	0%

#### MOBILE DEPLOYMENT

#### **WIRELESS DEVICE POLICIES AT SCHOOLS (%)**



## FULL-TIME EQUIVALENT (FTE) TECHNICAL SUPPORT STAFF IN UTAH SCHOOLS

