



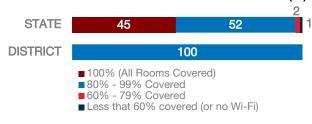
# **Beaver County School District**

# **DISTRICT FACTS**

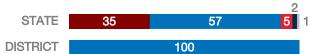
Area Population	6,443
Enrollment	1,519
Number of Schools	5
Urban or Rural	Rural
Median Household Income	\$54,212
Poverty Rate	8.2%

## WI-FI NETWORKS

#### WI-FI COVERAGE REPORTED BY SCHOOLS (%)




#### SCHOOLS EXPERIENCING DECLINES IN WI-FI SERVICE SPEEDS DURING SCHOOLTIME (%)



- No noticeable slowdowns
- Slowdowns occur less than 10% of the time
- Slowdowns occur 10% 20% of the time
- Slowdowns occur more than 20% of the time
- Other, or no Wi-Fi

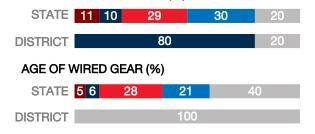
#### HOW SCHOOL WI-FI NETWORKS WERE DESIGNED



- Outside contractor conducted a professional Wi-Fi design
- In-house expert conducted a professional Wi-Fi design
- Wi-Fi network was not professionally designed
- Other network design choice, or no Wi-Fi

## NETWORK GEAR IN SCHOOLS

#### AGE OF WIRELESS GEAR (%)



■4+ Years Old

2 Years Old

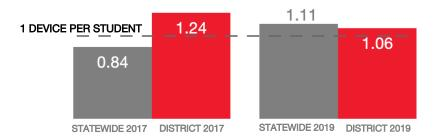
Other, or no Wi-Fi

# 2020 Utah School Technology Inventory

■ Less Than 1 Yr.Old ■ 1 Year Old

■3 Years Old

# **COMPUTING DEVICES PER STUDENT**



## COMPUTING DEVICES USED IN SCHOOLS

	Student Use	Teacher/ Admin Use	Change in the # of Devices Since 2017	Percent Change Since 2017
Desktops   Windows OS	99	112	-7	-3%
Laptops   Windows OS	0	14	2	17%
Desktops   Mac	36	2	0	0%
Laptops   Mac	0	3	0	0%
Chromebooks   Google	1,341	103	-123	-8%
Tablets   Windows	0	0	0	N/A
Tablets   Android	115	16	-145	-53%
Tablets   IOS	25	101	25	25%

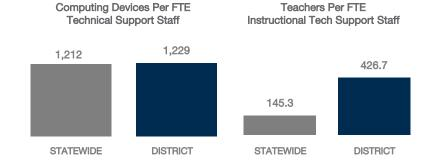
## MOBILE DEPLOYMENT

#### **WIRELESS DEVICE POLICIES AT SCHOOLS (%)**



- 1:1 basis (students can take the devices home)
- 1:1 basis (devices cannot be removed from school)
- Devices on a cart; only available for in-classroom use
- Devices only available for check-out (e.g. from the school library)
- No school-owned mobile devices; students can use personal devices
- No mobile device usage

# **FULL-TIME EQUIVALENT (FTE)** TECHNICAL SUPPORT STAFF IN UTAH SCHOOLS



Teachers Per FTE