



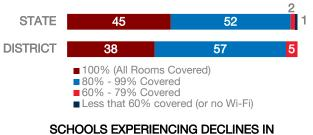
# **Box Elder School District**

### DISTRICT FACTS

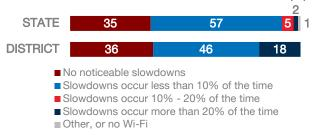
Area Population	53,001
Enrollment	11,861
Number of Schools	21
Urban or Rural	Urban
Median Household Income	\$59,937
Poverty Rate	9.3%

#### WI-FI NETWORKS

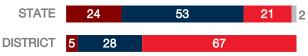
#### WI-FI COVERAGE REPORTED BY SCHOOLS (%)



#### WI-FI SERVICE SPEEDS DURING SCHOOLTIME (%)



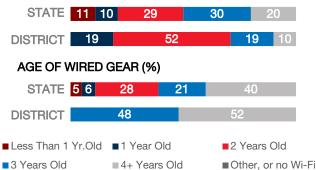
#### HOW SCHOOL WI-FI NETWORKS WERE DESIGNED



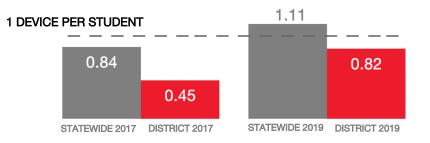
- Outside contractor conducted a professional Wi-Fi design
- In-house expert conducted a professional Wi-Fi design
- Wi-Fi network was not professionally designed
- Other network design choice, or no Wi-Fi

### NETWORK GEAR IN SCHOOLS

#### AGE OF WIRELESS GEAR (%)



### COMPUTING DEVICES PER STUDENT



## COMPUTING DEVICES USED IN SCHOOLS

	Student Use	Teacher/ Admin Use	Change in the # of Devices Since 2017	Percent Change Since 2017
Desktops   Windows OS	2,267	979	421	15%
Laptops   Windows OS	41	204	19	8%
Desktops   Mac	1	1	-4	-67%
Laptops   Mac	2	13	12	400%
Chromebooks   Google	7,169	12	3,970	124%
Tablets   Windows	0	0	-25	-100%
Tablets   Android	3	0	3	N/A
Tablets   IOS	203	314	384	289%

#### MOBILE DEPLOYMENT

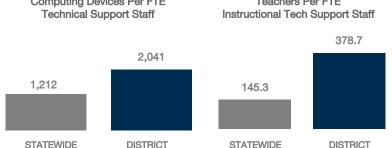
#### WIRELESS DEVICE POLICIES AT SCHOOLS (%)



DISTRICT	81	19

- 1:1 basis (students can take the devices home)
- 1:1 basis (devices cannot be removed from school)
- Devices on a cart; only available for in-classroom use
- Devices only available for check-out (e.g. from the school library)
- No school-owned mobile devices; students can use personal devices
- No mobile device usage





2020 Utah School Technology Inventory

For more information, visit www.uen.org/digital-learning