

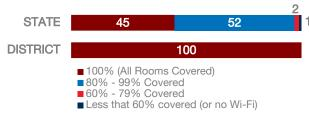


# **Daggett School District**

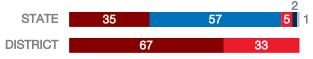
# Area Population 612 Enrollment 206 Number of Schools 3 Urban or Rural Rural Median Household Income \$81,250 Poverty Rate 4.7%

## WI-FI NETWORKS

#### WI-FI COVERAGE REPORTED BY SCHOOLS (%)

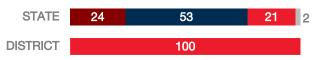


# SCHOOLS EXPERIENCING DECLINES IN WI-FI SERVICE SPEEDS DURING SCHOOLTIME (%)



- No noticeable slowdowns
- Slowdowns occur less than 10% of the time
- Slowdowns occur 10% 20% of the time
- Slowdowns occur more than 20% of the time
- Other, or no Wi-Fi

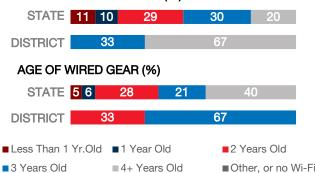
#### HOW SCHOOL WI-FI NETWORKS WERE DESIGNED



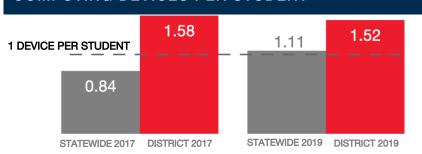
- Outside contractor conducted a professional Wi-Fi design
- In-house expert conducted a professional Wi-Fi design
- Wi-Fi network was not professionally designed
- Other network design choice, or no Wi-Fi

# **NETWORK GEAR IN SCHOOLS**

#### AGE OF WIRELESS GEAR (%)



# **COMPUTING DEVICES PER STUDENT**



## COMPUTING DEVICES USED IN SCHOOLS

	Student Use	Teacher/ Admin Use	Change in the # of Devices Since 2017	Percent Change Since 2017
Desktops   Windows OS	0	3	0	0%
Laptops   Windows OS	0	0	0	N/A
Desktops   Mac	72	18	-5	-5%
Laptops   Mac	166	10	-1	-1%
Chromebooks   Google	8	0	8	N/A
Tablets   Windows	0	0	0	N/A
Tablets   Android	0	0	0	N/A
Tablets   IOS	68	20	0	0%

## MOBILE DEPLOYMENT

DISTRICT

#### WIRELESS DEVICE POLICIES AT SCHOOLS (%)



100

\_\_\_\_

- 1:1 basis (students can take the devices home)
- 1:1 basis (devices cannot be removed from school)
- Devices on a cart; only available for in-classroom use
- Devices only available for check-out (e.g. from the school library)
- No school-owned mobile devices; students can use personal devices
- No mobile device usage

# FULL-TIME EQUIVALENT (FTE) TECHNICAL SUPPORT STAFF IN UTAH SCHOOLS

