



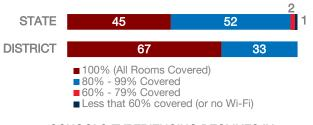
Grand County School District

DISTRICT FACTS

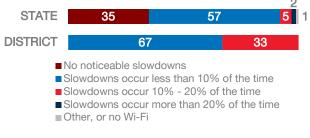
Area Population	10,189
Enrollment	1,498
Number of Schools	3
Urban or Rural	Rural
Median Household Income	\$48,202
Poverty Rate	8.6%

WI-FI NETWORKS

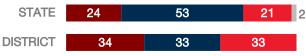
WI-FI COVERAGE REPORTED BY SCHOOLS (%)



SCHOOLS EXPERIENCING DECLINES IN WI-FI SERVICE SPEEDS DURING SCHOOLTIME (%)



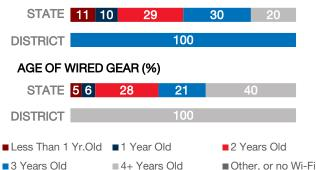
HOW SCHOOL WI-FI NETWORKS WERE DESIGNED



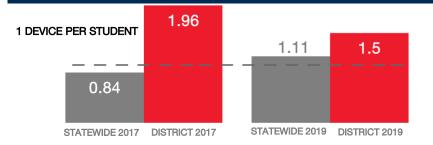
- Outside contractor conducted a professional Wi-Fi design
- In-house expert conducted a professional Wi-Fi design
- Wi-Fi network was not professionally designed
- Other network design choice, or no Wi-Fi

NETWORK GEAR IN SCHOOLS

AGE OF WIRELESS GEAR (%)



COMPUTING DEVICES PER STUDENT



COMPUTING DEVICES USED IN SCHOOLS

	Student Use	Teacher/ Admin Use	Change in the # of Devices Since 2017	Percent Change Since 2017
Desktops Windows OS	359	187	61	13%
Laptops Windows OS	33	10	-77	-64%
Desktops Mac	24	2	2	8%
Laptops Mac	0	6	4	200%
Chromebooks Google	1,773	6	829	87%
Tablets Windows	0	0	0	N/A
Tablets Android	25	0	-15	-38%
Tablets IOS	40	42	42	105%

MOBILE DEPLOYMENT

DISTRICT

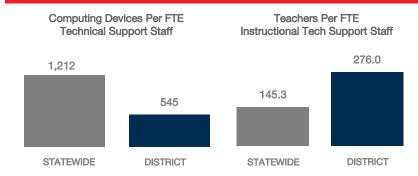
WIRELESS DEVICE POLICIES AT SCHOOLS (%)

STATE 9 21	67	<mark>2</mark> <1

100

- 1:1 basis (students can take the devices home)
- 1:1 basis (devices cannot be removed from school)
- Devices on a cart; only available for in-classroom use
- Devices only available for check-out (e.g. from the school library)
- No school-owned mobile devices; students can use personal devices
- No mobile device usage

FULL-TIME EQUIVALENT (FTE) TECHNICAL SUPPORT STAFF IN UTAH SCHOOLS



2020 Utah School Technology Inventory

For more information, visit www.uen.org/digital-learning