



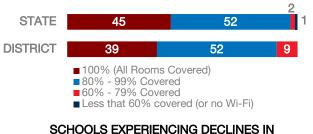
Granite School District

DIC	ты	OT.		CTS
0.0			ΕА	613
				~ ~ ~

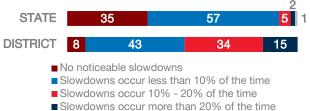
Area Population	398,901	
Enrollment	65,586	
Number of Schools	88	
Urban or Rural	Urban	
Median Household Income	\$63,450	
Poverty Rate	11.2%	

WI-FI NETWORKS

WI-FI COVERAGE REPORTED BY SCHOOLS (%)




WI-FI SERVICE SPEEDS DURING SCHOOLTIME (%)



Other, or no Wi-Fi

HOW SCHOOL WI-FI NETWORKS WERE DESIGNED



Outside contractor conducted a professional Wi-Fi design

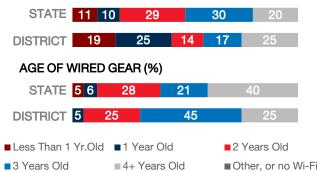
In-house expert conducted a professional Wi-Fi design

Wi-Fi network was not professionally designed

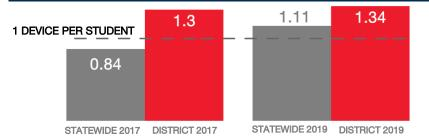
Other network design choice, or no Wi-Fi

NETWORK GEAR IN SCHOOLS

AGE OF WIRELESS GEAR (%)



COMPUTING DEVICES PER STUDENT



COMPUTING DEVICES USED IN SCHOOLS

	Student Use	Teacher/ Admin Use	Change in the # of Devices Since 2017	Percent Change Since 2017
Desktops Windows OS	12,863	2,661	-9,715	-38%
Laptops Windows OS	1,193	1,269	291	13%
Desktops Mac	838	32	61	8%
Laptops Mac	20	141	-83	-34%
Chromebooks Google	68,301	0	8,906	15%
Tablets Windows	0	0	0	N/A
Tablets Android	0	0	0	N/A
Tablets IOS	4,795	18	-1,683	-26%

MOBILE DEPLOYMENT

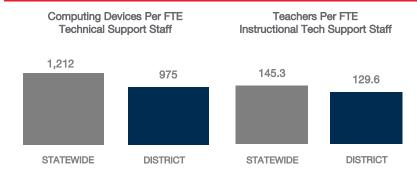
WIRELESS DEVICE POLICIES AT SCHOOLS (%)



DISTRICT 41 59

- 1:1 basis (students can take the devices home)
- 1:1 basis (devices cannot be removed from school)
- Devices on a cart; only available for in-classroom use
- Devices only available for check-out (e.g. from the school library)
- No school-owned mobile devices; students can use personal devices
- No mobile device usage

FULL-TIME EQUIVALENT (FTE) TECHNICAL SUPPORT STAFF IN UTAH SCHOOLS



2020 Utah School Technology Inventory

For more information, visit www.uen.org/digital-learning