



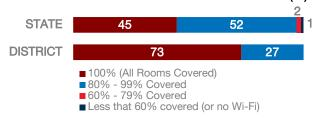
Iron County School District

DISTRICT FACTS

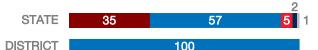
Area Population	49,691
Enrollment	9,547
Number of Schools	15
Urban or Rural	Rural
Median Household Income	\$46,809
Poverty Rate	19.6%

WI-FI NETWORKS

WI-FI COVERAGE REPORTED BY SCHOOLS (%)

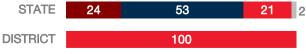


SCHOOLS EXPERIENCING DECLINES IN WI-FI SERVICE SPEEDS DURING SCHOOLTIME (%)



- No noticeable slowdowns
- Slowdowns occur less than 10% of the time
- Slowdowns occur 10% 20% of the time
- Slowdowns occur more than 20% of the time
- Other, or no Wi-Fi

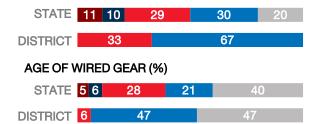
HOW SCHOOL WI-FI NETWORKS WERE DESIGNED



- Outside contractor conducted a professional Wi-Fi design
- In-house expert conducted a professional Wi-Fi design
- Wi-Fi network was not professionally designed
- Other network design choice, or no Wi-Fi

NETWORK GEAR IN SCHOOLS

AGE OF WIRELESS GEAR (%)



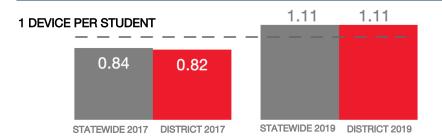
■ Less Than 1 Yr.Old ■ 1 Year Old ■3 Years Old

■4+ Years Old

■2 Years Old

Other, or no Wi-Fi

COMPUTING DEVICES PER STUDENT



COMPUTING DEVICES USED IN SCHOOLS

	Student Use	Teacher/ Admin Use	Change in the # of Devices Since 2017	Percent Change Since 2017
Desktops Windows OS	708	46	65	9%
Laptops Windows OS	22	17	18	86%
Desktops Mac	340	405	-286	-28%
Laptops Mac	75	209	58	26%
Chromebooks Google	8,984	16	2,942	49%
Tablets Windows	0	0	0	N/A
Tablets Android	0	1	1	N/A
Tablets IOS	422	120	31	6%

MOBILE DEPLOYMENT

WIRELESS DEVICE POLICIES AT SCHOOLS (%)



- 1:1 basis (students can take the devices home)
- 1:1 basis (devices cannot be removed from school)
- Devices on a cart; only available for in-classroom use
- Devices only available for check-out (e.g. from the school library)
- No school-owned mobile devices; students can use personal devices
- No mobile device usage

FULL-TIME EQUIVALENT (FTE) TECHNICAL SUPPORT STAFF IN UTAH SCHOOLS

