



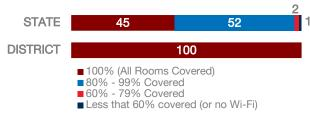
Murray City School District

DISTRICT FACTS

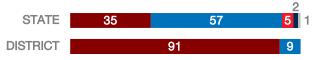
Area Population	38,033
Enrollment	6,555
Number of Schools	11
Urban or Rural	Urban
Median Household Income	\$59,829
Poverty Rate	8.6%

WI-FI NETWORKS

WI-FI COVERAGE REPORTED BY SCHOOLS (%)




SCHOOLS EXPERIENCING DECLINES IN WI-FI SERVICE SPEEDS DURING SCHOOLTIME (%)



- No noticeable slowdowns
- Slowdowns occur less than 10% of the time
- Slowdowns occur 10% 20% of the time
- Slowdowns occur more than 20% of the time
- Other, or no Wi-Fi

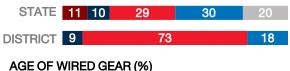
HOW SCHOOL WI-FI NETWORKS WERE DESIGNED

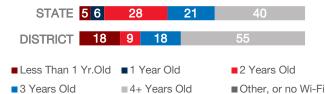


- Outside contractor conducted a professional Wi-Fi design
- In-house expert conducted a professional Wi-Fi design
- Wi-Fi network was not professionally designed
- Other network design choice, or no Wi-Fi

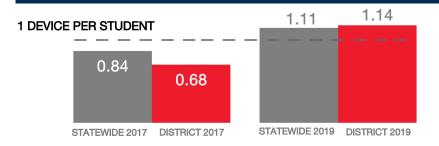
NETWORK GEAR IN SCHOOLS

AGE OF WIRELESS GEAR (%)





COMPUTING DEVICES PER STUDENT



COMPUTING DEVICES USED IN SCHOOLS

	Student Use	Teacher/ Admin Use	Change in the # of Devices Since 2017	Percent Change Since 2017
Desktops Windows OS	825	65	-249	-22%
Laptops Windows OS	71	387	-551	-55%
Desktops Mac	72	0	-5	-6%
Laptops Mac	0	190	123	184%
Chromebooks Google	6,411	197	3,817	137%
Tablets Windows	36	0	36	N/A
Tablets Android	6	0	-18	-75%
Tablets IOS	56	76	75	132%

MOBILE DEPLOYMENT

WIRELESS DEVICE POLICIES AT SCHOOLS (%)



- 1:1 basis (students can take the devices home)
- 1:1 basis (devices cannot be removed from school)
- Devices on a cart; only available for in-classroom use
- Devices only available for check-out (e.g. from the school library)
- No school-owned mobile devices; students can use personal devices
- No mobile device usage

FULL-TIME EQUIVALENT (FTE) TECHNICAL SUPPORT STAFF IN UTAH SCHOOLS

