



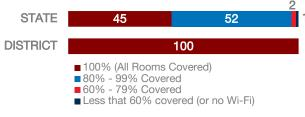
# Piute School District

### **DISTRICT FACTS**

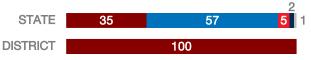
Area Population	1,904
Enrollment	306
Number of Schools	3
Urban or Rural	Rural
Median Household Income	\$39,440
Poverty Rate	17.1%

# WI-FI NETWORKS

## WI-FI COVERAGE REPORTED BY SCHOOLS (%)




# SCHOOLS EXPERIENCING DECLINES IN WI-FI SERVICE SPEEDS DURING SCHOOLTIME (%)



- No noticeable slowdowns
- Slowdowns occur less than 10% of the time
- Slowdowns occur 10% 20% of the time
- Slowdowns occur more than 20% of the time
- Other, or no Wi-Fi

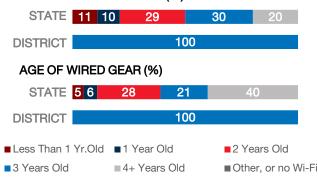
#### HOW SCHOOL WI-FI NETWORKS WERE DESIGNED



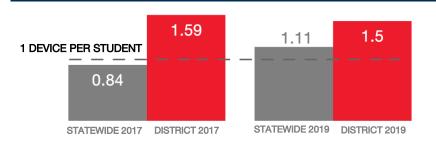
- Outside contractor conducted a professional Wi-Fi design
- In-house expert conducted a professional Wi-Fi design
- Wi-Fi network was not professionally designed
- Other network design choice, or no Wi-Fi

# **NETWORK GEAR IN SCHOOLS**

#### AGE OF WIRELESS GEAR (%)



# **COMPUTING DEVICES PER STUDENT**



# COMPUTING DEVICES USED IN SCHOOLS

	Student Use	Teacher/ Admin Use	Change in the # of Devices Since 2017	Percent Change Since 2017
Desktops   Windows OS	0	0	0	N/A
Laptops   Windows OS	0	0	-1	-100%
Desktops   Mac	49	32	-12	-13%
Laptops   Mac	106	8	42	58%
Chromebooks   Google	157	0	13	9%
Tablets   Windows	0	0	0	N/A
Tablets   Android	0	0	0	N/A
Tablets   IOS	147	34	-68	-27%

# **MOBILE DEPLOYMENT**

#### **WIRELESS DEVICE POLICIES AT SCHOOLS (%)**



- 1:1 basis (students can take the devices home)
- 1:1 basis (devices cannot be removed from school)
- Devices on a cart; only available for in-classroom use
- Devices only available for check-out (e.g. from the school library)
- No school-owned mobile devices; students can use personal devices
- No mobile device usage

# FULL-TIME EQUIVALENT (FTE) TECHNICAL SUPPORT STAFF IN UTAH SCHOOLS

