



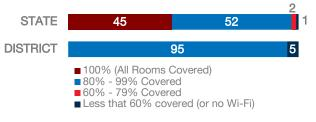
Provo City School District

DISTRICT FACTS

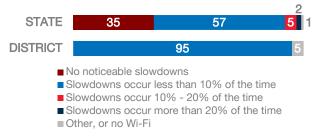
Area Population	115,858
Enrollment	16,586
Number of Schools	20
Urban or Rural	Urban
Median Household Income	\$46,635
Poverty Rate	25.9%

WI-FI NETWORKS


WI-FI COVERAGE REPORTED BY SCHOOLS (%)



SCHOOLS EXPERIENCING DECLINES IN WI-FI SERVICE SPEEDS DURING SCHOOLTIME (%)



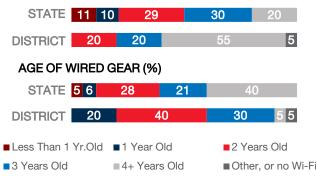
HOW SCHOOL WI-FI NETWORKS WERE DESIGNED



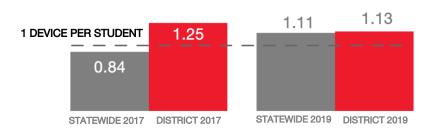
- Outside contractor conducted a professional Wi-Fi design
- In-house expert conducted a professional Wi-Fi design
- Wi-Fi network was not professionally designed
- Other network design choice, or no Wi-Fi

NETWORK GEAR IN SCHOOLS

AGE OF WIRELESS GEAR (%)



COMPUTING DEVICES PER STUDENT



COMPUTING DEVICES USED IN SCHOOLS

	Student Use	Teacher/ Admin Use	Change in the # of Devices Since 2017	Percent Change Since 2017
Desktops Windows OS	890	93	-276	-22%
Laptops Windows OS	92	73	-24	-13%
Desktops Mac	1,313	54	-1,260	-48%
Laptops Mac	778	942	-367	-18%
Chromebooks Google	14,021	153	3,941	39%
Tablets Windows	0	0	0	N/A
Tablets Android	0	0	0	N/A
Tablets IOS	1,611	460	-1,062	-34%

MOBILE DEPLOYMENT

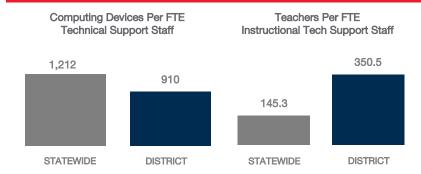
WIRELESS DEVICE POLICIES AT SCHOOLS (%)

				<1
STATE	9	21	67	2 <1

DISTRICT	95	5

- 1:1 basis (students can take the devices home)
- 1:1 basis (devices cannot be removed from school)
- Devices on a cart; only available for in-classroom use
- Devices only available for check-out (e.g. from the school library)
- No school-owned mobile devices; students can use personal devices
- No mobile device usage

FULL-TIME EQUIVALENT (FTE) TECHNICAL SUPPORT STAFF IN UTAH SCHOOLS



2020 Utah School Technology Inventory

For more information, visit www.uen.org/digital-learning