



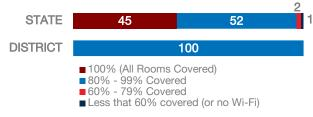
Salt Lake City School District

DISTRICT FACTS

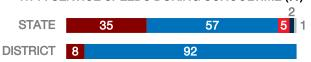
Area Population	195,692
Enrollment	22,548
Number of Schools	37
Urban or Rural	Urban
Median Household Income	\$56,360
Poverty Rate	17.9%

WI-FI NETWORKS

WI-FI COVERAGE REPORTED BY SCHOOLS (%)




SCHOOLS EXPERIENCING DECLINES IN WI-FI SERVICE SPEEDS DURING SCHOOLTIME (%)



- No noticeable slowdowns
- Slowdowns occur less than 10% of the time
- Slowdowns occur 10% 20% of the time
- Slowdowns occur more than 20% of the time
- Other, or no Wi-Fi

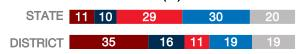
HOW SCHOOL WI-FI NETWORKS WERE DESIGNED



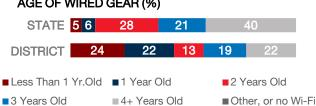
- Outside contractor conducted a professional Wi-Fi design
- In-house expert conducted a professional Wi-Fi design
- Wi-Fi network was not professionally designed
- Other network design choice, or no Wi-Fi

NETWORK GEAR IN SCHOOLS

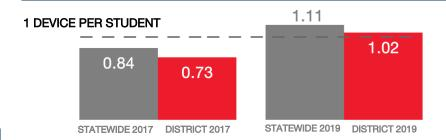
AGE OF WIRELESS GEAR (%)



AGE OF WIRED GEAR (%)



COMPUTING DEVICES PER STUDENT

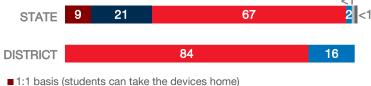


COMPUTING DEVICES USED IN SCHOOLS

	Student Use	Teacher/ Admin Use	Change in the # of Devices Since 2017	Percent Change Since 2017
Desktops Windows OS	5,481	1,994	-1,382	-16%
Laptops Windows OS	12,884	759	5,856	75%
Desktops Mac	244	19	111	73%
Laptops Mac	0	165	29	21%
Chromebooks Google	0	0	0	N/A
Tablets Windows	29	60	-5	-5%
Tablets Android	0	0	0	N/A
Tablets IOS	4,352	705	737	17%

MOBILE DEPLOYMENT

WIRELESS DEVICE POLICIES AT SCHOOLS (%)



- 1:1 basis (devices cannot be removed from school)
- Devices on a cart; only available for in-classroom use
- Devices only available for check-out (e.g. from the school library)
- No school-owned mobile devices; students can use personal devices
- No mobile device usage

FULL-TIME EQUIVALENT (FTE) TECHNICAL SUPPORT STAFF IN UTAH SCHOOLS

