



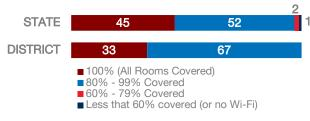
San Juan School District

DISTRICT FACTS

Area Population 14,708
Enrollment 3,127
Number of Schools 12
Urban or Rural Rural
Median Household Income \$44,578
Poverty Rate 27.1%

WI-FI NETWORKS

WI-FI COVERAGE REPORTED BY SCHOOLS (%)

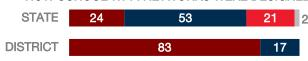


SCHOOLS EXPERIENCING DECLINES IN WI-FI SERVICE SPEEDS DURING SCHOOLTIME (%)



- No noticeable slowdowns
- Slowdowns occur less than 10% of the time
- Slowdowns occur 10% 20% of the time
- Slowdowns occur more than 20% of the time
- Other, or no Wi-Fi

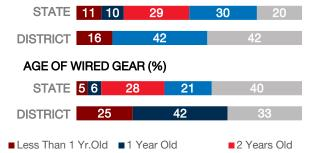
HOW SCHOOL WI-FI NETWORKS WERE DESIGNED



- Outside contractor conducted a professional Wi-Fi design
- In-house expert conducted a professional Wi-Fi design
- Wi-Fi network was not professionally designed
- Other network design choice, or no Wi-Fi

NETWORK GEAR IN SCHOOLS

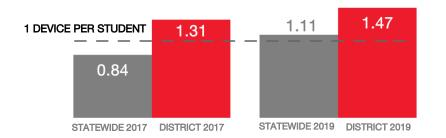
AGE OF WIRELESS GEAR (%)



■4+ Years Old

Other, or no Wi-Fi

COMPUTING DEVICES PER STUDENT



COMPUTING DEVICES USED IN SCHOOLS

	Student Use	Teacher/ Admin Use	Change in the # of Devices Since 2017	Percent Change Since 2017
Desktops Windows OS	1,156	307	-166	-10%
Laptops Windows OS	0	81	-74	-48%
Desktops Mac	0	1	1	N/A
Laptops Mac	0	0	-1	-100%
Chromebooks Google	3,383	116	940	37%
Tablets Windows	0	0	-1	-100%
Tablets Android	0	0	0	N/A
Tablets IOS	52	43	-76	-44%

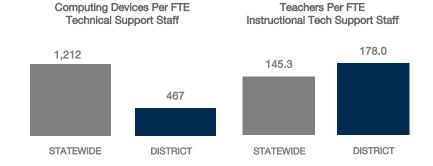
MOBILE DEPLOYMENT

WIRELESS DEVICE POLICIES AT SCHOOLS (%)



- 1:1 basis (students can take the devices home)
- 1:1 basis (devices cannot be removed from school)
- Devices on a cart; only available for in-classroom use
- Devices only available for check-out (e.g. from the school library)
- No school-owned mobile devices; students can use personal devices
- No mobile device usage

FULL-TIME EQUIVALENT (FTE) TECHNICAL SUPPORT STAFF IN UTAH SCHOOLS



■3 Years Old