



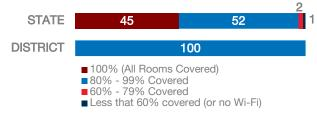
### Sevier School District

## DISTRICT FACTS

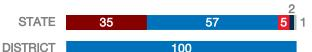
Area Population	21,118
Enrollment	4,648
Number of Schools	12
Urban or Rural	Rural
Median Household Income	\$53,020
Poverty Rate	13.4%

#### WI-FI NETWORKS

#### WI-FI COVERAGE REPORTED BY SCHOOLS (%)

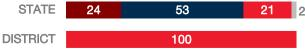


## SCHOOLS EXPERIENCING DECLINES IN WI-FI SERVICE SPEEDS DURING SCHOOLTIME (%)



- No noticeable slowdowns
- Slowdowns occur less than 10% of the time
- Slowdowns occur 10% 20% of the time
- Slowdowns occur more than 20% of the time
- Other, or no Wi-Fi

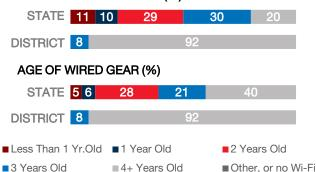
#### HOW SCHOOL WI-FI NETWORKS WERE DESIGNED



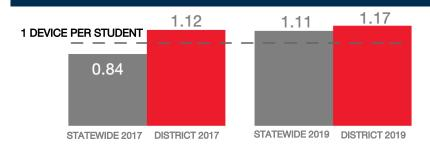
- Outside contractor conducted a professional Wi-Fi design
- In-house expert conducted a professional Wi-Fi design
- Wi-Fi network was not professionally designed
- Other network design choice, or no Wi-Fi

#### NETWORK GEAR IN SCHOOLS

#### AGE OF WIRELESS GEAR (%)



#### **COMPUTING DEVICES PER STUDENT**



#### COMPUTING DEVICES USED IN SCHOOLS

	Student Use	Teacher/ Admin Use	Change in the # of Devices Since 2017	Percent Change Since 2017
Desktops   Windows OS	180	22	0	0%
Laptops   Windows OS	0	5	0	0%
Desktops   Mac	843	222	-282	-21%
Laptops   Mac	76	51	0	0%
Chromebooks   Google	3,463	10	501	17%
Tablets   Windows	0	0	0	N/A
Tablets   Android	0	0	0	N/A
Tablets   IOS	858	123	-239	-20%

#### MOBILE DEPLOYMENT

#### **WIRELESS DEVICE POLICIES AT SCHOOLS (%)**



- 1:1 basis (students can take the devices home)
- 1:1 basis (devices cannot be removed from school)
- Devices on a cart; only available for in-classroom use
- Devices only available for check-out (e.g. from the school library)
- No school-owned mobile devices; students can use personal devices
- No mobile device usage

# FULL-TIME EQUIVALENT (FTE) TECHNICAL SUPPORT STAFF IN UTAH SCHOOLS

