



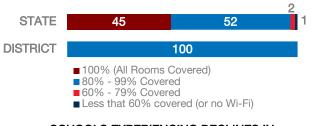
South Sanpete School District

DISTRICT FACTS

17,658
3,477
7
Rural
\$47,114
18.1%

WI-FI NETWORKS

WI-FI COVERAGE REPORTED BY SCHOOLS (%)

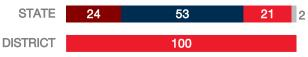


SCHOOLS EXPERIENCING DECLINES IN WI-FI SERVICE SPEEDS DURING SCHOOLTIME (%)



- Slowdowns occur 10% 20% of the time
- Slowdowns occur more than 20% of the time
- Other, or no Wi-Fi

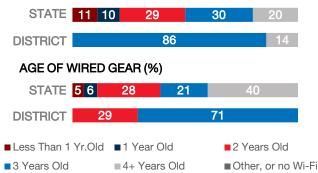
HOW SCHOOL WI-FI NETWORKS WERE DESIGNED



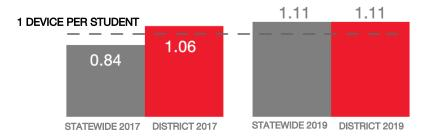
- Outside contractor conducted a professional Wi-Fi design
- In-house expert conducted a professional Wi-Fi design
- Wi-Fi network was not professionally designed
- Other network design choice, or no Wi-Fi

NETWORK GEAR IN SCHOOLS

AGE OF WIRELESS GEAR (%)



COMPUTING DEVICES PER STUDENT



COMPUTING DEVICES USED IN SCHOOLS

	Student Use	Teacher/ Admin Use	Change in the # of Devices Since 2017	Percent Change Since 2017
Desktops Windows OS	25	2	-6	-18%
Laptops Windows OS	0	0	0	N/A
Desktops Mac	486	244	-71	-9%
Laptops Mac	130	45	25	17%
Chromebooks Google	0	0	0	N/A
Tablets Windows	0	0	0	N/A
Tablets Android	0	0	0	N/A
Tablets IOS	3,227	254	346	11%

MOBILE DEPLOYMENT

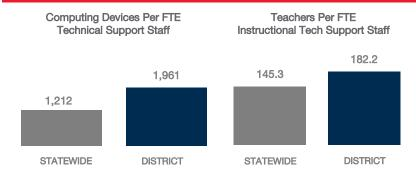
WIRELESS DEVICE POLICIES AT SCHOOLS (%)



DISTRICT	57	43

- 1:1 basis (students can take the devices home)
- 1:1 basis (devices cannot be removed from school)
- Devices on a cart; only available for in-classroom use
- Devices only available for check-out (e.g. from the school library)
- No school-owned mobile devices; students can use personal devices
- No mobile device usage

FULL-TIME EQUIVALENT (FTE) TECHNICAL SUPPORT STAFF IN UTAH SCHOOLS



2020 Utah School Technology Inventory

For more information, visit www.uen.org/digital-learning