



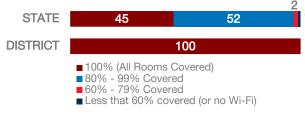
# **Tooele County School District**

# **DISTRICT FACTS**

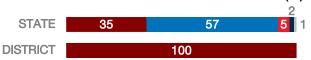
Area Population	65,185
Enrollment	17,619
Number of Schools	24
Urban or Rural	Urban
Median Household Income	\$71,020
Poverty Rate	6.7%

# WI-FI NETWORKS

# WI-FI COVERAGE REPORTED BY SCHOOLS (%)




# SCHOOLS EXPERIENCING DECLINES IN WI-FI SERVICE SPEEDS DURING SCHOOLTIME (%)



- No noticeable slowdowns
- Slowdowns occur less than 10% of the time
- Slowdowns occur 10% 20% of the time
- Slowdowns occur more than 20% of the time
- Other, or no Wi-Fi

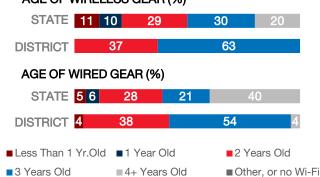
#### HOW SCHOOL WI-FI NETWORKS WERE DESIGNED



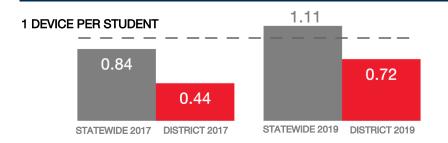
- Outside contractor conducted a professional Wi-Fi design
- In-house expert conducted a professional Wi-Fi design
- Wi-Fi network was not professionally designed
- Other network design choice, or no Wi-Fi

# **NETWORK GEAR IN SCHOOLS**

# AGE OF WIRELESS GEAR (%)



# **COMPUTING DEVICES PER STUDENT**



## COMPUTING DEVICES USED IN SCHOOLS

	Student Use	Teacher/ Admin Use	Change in the # of Devices Since 2017	Percent Change Since 2017
Desktops   Windows OS	3,184	1,137	262	6%
Laptops   Windows OS	3,786	115	751	24%
Desktops   Mac	128	16	-25	-15%
Laptops   Mac	171	26	87	79%
Chromebooks   Google	3,547	46	3,476	2971%
Tablets   Windows	0	0	-3	-100%
Tablets   Android	246	0	240	4000%
Tablets   IOS	1,519	214	611	54%

# MOBILE DEPLOYMENT

#### WIRELESS DEVICE POLICIES AT SCHOOLS (%)



- 1:1 basis (students can take the devices home)
- 1:1 basis (devices cannot be removed from school)
- Devices on a cart; only available for in-classroom use
- Devices only available for check-out (e.g. from the school library)
- No school-owned mobile devices; students can use personal devices
- No mobile device usage

# FULL-TIME EQUIVALENT (FTE) TECHNICAL SUPPORT STAFF IN UTAH SCHOOLS

