



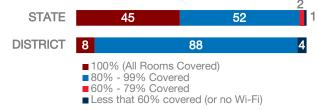
Washington County School District

DISTRICT FACTS

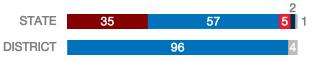
Area Population 160,537 **Enrollment** 33,396 Number of Schools 50 Urban or Rural Urban Median Household Income \$56,877 **Poverty Rate** 12.4%

WI-FI NETWORKS

WI-FI COVERAGE REPORTED BY SCHOOLS (%)

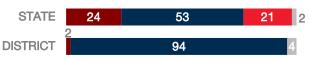


SCHOOLS EXPERIENCING DECLINES IN WI-FI SERVICE SPEEDS DURING SCHOOLTIME (%)



- No noticeable slowdowns
- Slowdowns occur less than 10% of the time
- Slowdowns occur 10% 20% of the time
- Slowdowns occur more than 20% of the time
- Other, or no Wi-Fi


HOW SCHOOL WI-FI NETWORKS WERE DESIGNED



- Outside contractor conducted a professional Wi-Fi design
- In-house expert conducted a professional Wi-Fi design
- Wi-Fi network was not professionally designed
- Other network design choice, or no Wi-Fi

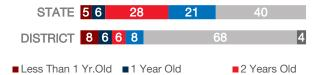
NETWORK GEAR IN SCHOOLS

AGE OF WIRELESS GEAR (%)



AGE OF WIRED GEAR (%)

■3 Years Old

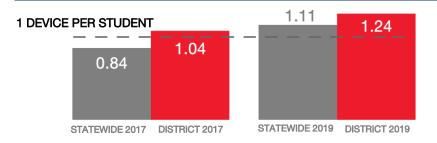


■4+ Years Old

Other, or no Wi-Fi

2020 Utah School Technology Inventory

COMPUTING DEVICES PER STUDENT

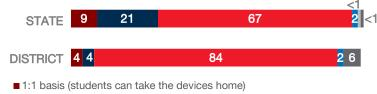


COMPUTING DEVICES USED IN SCHOOLS

	Student Use	Teacher/ Admin Use	Change in the # of Devices Since 2017	Percent Change Since 2017
Desktops Windows OS	4,375	2,017	-634	-9%
Laptops Windows OS	668	488	-1,021	-47%
Desktops Mac	319	59	12	3%
Laptops Mac	8	198	51	33%
Chromebooks Google	32,684	411	11,402	53%
Tablets Windows	14	14	-24	-46%
Tablets Android	288	11	-62	-17%
Tablets IOS	2,669	580	-812	-20%

MOBILE DEPLOYMENT

WIRELESS DEVICE POLICIES AT SCHOOLS (%)



- 1:1 basis (devices cannot be removed from school)
- Devices on a cart; only available for in-classroom use
- Devices only available for check-out (e.g. from the school library)
- No school-owned mobile devices; students can use personal devices
- No mobile device usage

FULL-TIME EQUIVALENT (FTE) TECHNICAL SUPPORT STAFF IN UTAH SCHOOLS

