



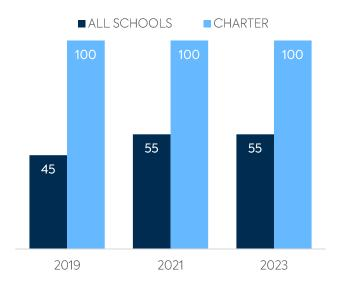
AMERICAN ACADEMY OF INNOVATION (6-12)

CHARTER FACTS

ENROLLMENT	366
NUMBER OF SCHOOLS	1
ESTIMATED % OF STUDENTS WITH INADEQUATE HOME INTERNET SERVICE	0%
% OF STUDENTS RECEIVING REMOTE INTERNET ACCESS SOLUTIONS OR SERVICE	0%

WI-FI NETWORK COVERAGE

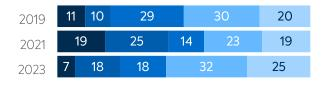
Schools Where All Educational Spaces Have Wi-Fi Access (%)



AGE OF WI-FI ACCESS POINTS (%)

Charter 2019 100 2021 100 2023 100

All Schools





2 Years Old4+ Years Old

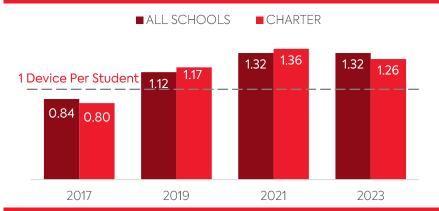
■3 Years Old ■ Other, or no Wi-Fi

■1 Year Old

COMPUTING DEVICES USED IN SCHOOLS

	Student Use	Teacher/ Admin Use	the # of Devices Since 2017	Percent Change Since 2017	Change in All Schools
DESKTOPS WINDOWS OS	30	5	25	250%	-46%
LAPTOPS WINDOWS OS	2	5	-28	-80%	99%
DESKTOPS MAC	28	0	-7	-20%	-43%
LAPTOPS MAC	100	24	-16	-11%	-3%
CHROMEBOOKS GOOGLE	220	0	40	22%	124%
TABLETS WINDOWS	0	0	0	N/A	125%
TABLETS ANDROID	0	0	0	N/A	-27%
TABLETS IOS	80	0	-100	-56%	21%
OTHER DEVICES	0	0	0	N/A	-90%
ALL COMPUTING DEVICES	460	34	-86	-15%	53%

COMPUTING DEVICES PER STUDENT



MOBILE DEPLOYMENT

Schools With 1:1 Programs
Where Students Can Take Devices Home (%)





FULL-TIME EQUIVALENT (FTE) TECHNICAL SUPPORT STAFF IN UTAH SCHOOLS

