UTAH 2023 SCHOOL TECHNOLOGY INVENTORY





IGNITE ENTREPRENEURSHIP ACADEMY

CHARTER FACTS

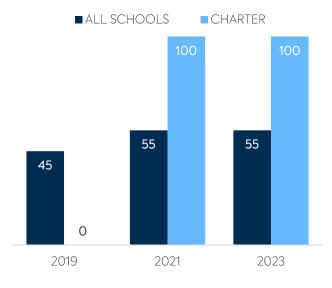
ENROLLMENT
NUMBER OF SCHOOLS1
ESTIMATED % OF STUDENTS WITH INADEQUATE HOME INTERNET SERVICE
% OF STUDENTS RECEIVING REMOTE INTERNET ACCESS SOLUTIONS OR SERVICE

COMPUTING DEVICES USED IN SCHOOLS

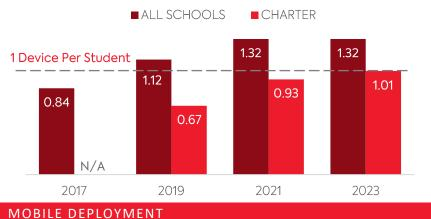
	Student Use	Teacher/ Admin Use	Change in the # of Devices Since 2017	Percent Change Since 2017	Percent Change in All Schools
DESKTOPS WINDOWS OS	0	0	0	N/A	-46%
LAPTOPS WINDOWS OS	0	45	45	N/A	99%
DESKTOPS MAC	0	0	0	N/A	-43%
LAPTOPS MAC	0	0	0	N/A	-3%
CHROMEBOOKS GOOGLE	480	4	484	N/A	124%
TABLETS WINDOWS	0	0	0	N/A	125%
TABLETS ANDROID	0	0	0	N/A	-27%
TABLETS IOS	22	8	30	N/A	21%
OTHER DEVICES	0	0	0	N/A	-90%
ALL COMPUTING DEVICES	502	57	559	N/A	53%

WI-FI NETWORK COVERAGE

Schools Where All Educational Spaces Have Wi-Fi Access (%)



COMPUTING DEVICES PER STUDENT



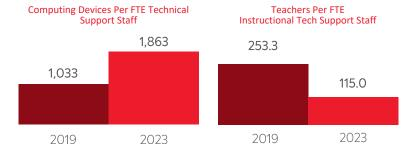
Schools With 1:1 Programs Where Students Can Take Devices Home (%)

ALL SCHOOLS


CHARTER



FULL-TIME EQUIVALENT (FTE) TECHNICAL SUPPORT STAFF IN UTAH SCHOOLS



AGE OF WI-FI ACCESS POINTS (%)



All Schools

	15										
2019	11	10	29		30		30		30		20
2021	1	9	25	1	14 23		23 1				
2023	7	18	18		32		2 25				
 Less Than 1 Yr.Old 2 Years Old 4+ Years Old 						1 Year (3 Years Other, c	Ol				

For more information, visit www.uen.org/digital-learning