# UTAH 2023 SCHOOL TECHNOLOGY INVENTORY





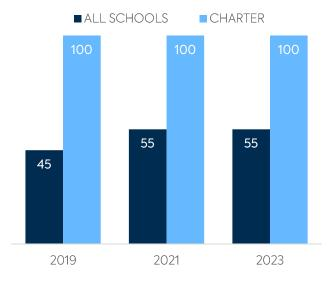
### NAVIGATOR POINTE ACADEMY

#### CHARTER FACTS

ENROLLMENT	
NUMBER OF SCHOOLS1	
ESTIMATED % OF STUDENTS WITH INADEQUATE HOME INTERNET SERVICE0%	
% OF STUDENTS RECEIVING REMOTE	

#### WI-FI NETWORK COVERAGE

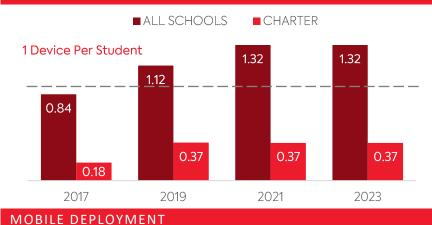
Schools Where All Educational Spaces Have Wi-Fi Access (%)



#### COMPUTING DEVICES USED IN SCHOOLS

	Student Use	Teacher/ Admin Use	Change in the # of Devices Since 2017	Percent Change Since 2017	Percent Change in All Schools
DESKTOPS   WINDOWS OS	0	1	-3	-75%	-46%
LAPTOPS   WINDOWS OS	134	47	56	45%	99%
DESKTOPS   MAC	0	0	0	N/A	-43%
LAPTOPS   MAC	0	1	0	0%	-3%
CHROMEBOOKS   GOOGLE	32	0	32	N/A	124%
TABLETS   WINDOWS	0	0	0	N/A	125%
TABLETS   ANDROID	0	0	0	N/A	-27%
TABLETS   IOS	1	2	1	50%	21%
OTHER DEVICES	0	0	0	N/A	-90%
ALL COMPUTING DEVICES	167	51	86	<b>65%</b>	53%

#### COMPUTING DEVICES PER STUDENT



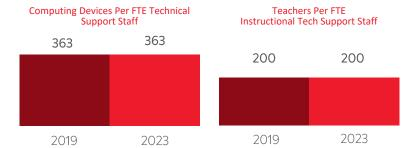
Schools With 1:1 Programs

Where Students Can Take Devices Home (%)


ALL SCHOOLS CHARTER



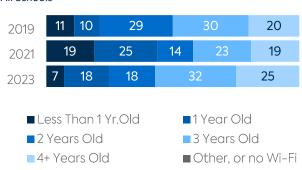
## FULL-TIME EQUIVALENT (FTE) TECHNICAL SUPPORT STAFF IN UTAH SCHOOLS



AGE OF WI-FI ACCESS POINTS (%)



#### All Schools



For more information, visit www.uen.org/digital-learning