



# **PROVIDENCE HALL**

#### CHARTER FACTS

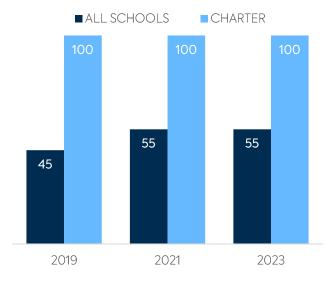
ENROLLMENT2,034
NUMBER OF SCHOOLS
ESTIMATED % OF STUDENTS WITH INADEQUATE HOME INTERNET SERVICE0%
% OF STUDENTS RECEIVING REMOTE INTERNET ACCESS SOLUTIONS OR SERVICE

# COMPUTING DEVICES USED IN SCHOOLS

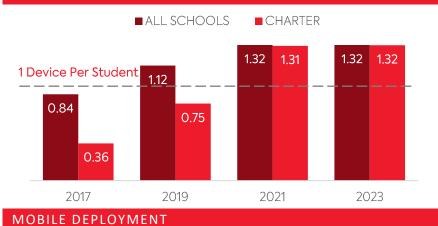
	Student Use	Teacher/ Admin Use	Change in the # of Devices Since 2017	Percent Change Since 2017	Percent Change in All Schools
DESKTOPS   WINDOWS OS	0	5	5	N/A	-46%
LAPTOPS   WINDOWS OS	0	0	0	N/A	99%
DESKTOPS   MAC	10	18	-6	-18%	-43%
LAPTOPS   MAC	554	209	264	53%	-3%
CHROMEBOOKS   GOOGLE	1,691	0	1,351	397%	124%
TABLETS   WINDOWS	0	0	0	N/A	125%
TABLETS   ANDROID	7	0	7	N/A	-27%
TABLETS   IOS	359	157	439	570%	21%
OTHER DEVICES	58	0	58	N/A	-90%
ALL COMPUTING DEVICES	2,679	389	2,118	223%	<b>53%</b>

# WI-FI NETWORK COVERAGE

Schools Where All Educational Spaces Have Wi-Fi Access (%)



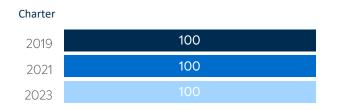
# COMPUTING DEVICES PER STUDENT



## Schools With 1:1 Programs

Where Students Can Take Devices Home (%)

### AGE OF WI-FI ACCESS POINTS (%)



#### All Schools

	15								
2019	11	10	29		30		20		
2021	1	9	25	1	14 23		23 1		
2023	7	18	18		32			25	
<ul> <li>Less Than 1 Yr.Old</li> <li>2 Years Old</li> <li>4+ Years Old</li> </ul>				■1 Year Old ■3 Years Old ■ Other, or no Wi-Fi					



CHARTER

#### FULL-TIME EQUIVALENT (FTE) TECHNICAL SUPPORT STAFF IN UTAH SCHOOLS

ALL SCHOOLS



For more information, visit www.uen.org/digital-learning