



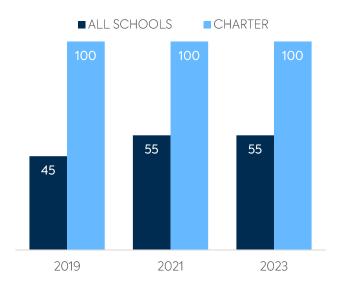
QUEST ACADEMY

CHARTER FACTS


ENROLLMENT1,0°	11
NUMBER OF SCHOOLS	.1
ESTIMATED % OF STUDENTS WITH INADEQUATE HOME INTERNET SERVICE09	%
% OF STUDENTS RECEIVING REMOTE INTERNET ACCESS SOLUTIONS OR SERVICE	%

WI-FI NETWORK COVERAGE

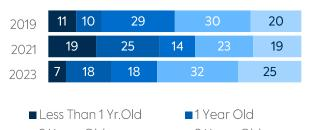
Schools Where All Educational Spaces Have Wi-Fi Access (%)



AGE OF WI-FI ACCESS POINTS (%)



All Schools

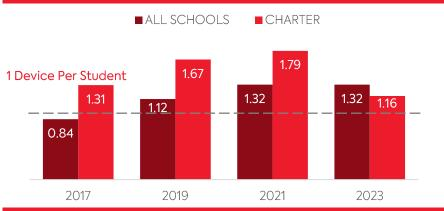


2 Years Old3 Years Old4+ Years OldOther, or no Wi-Fi

COMPUTING DEVICES USED IN SCHOOLS

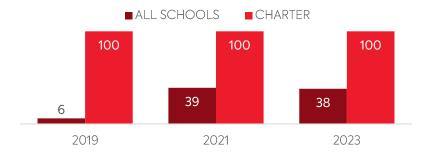
	Student Use	Teacher/ Admin Use	the # of Devices Since 2017	Percent Change Since 2017	Change in All Schools	
DESKTOPS WINDOWS OS	0	12	12	N/A	-46%	
LAPTOPS WINDOWS OS	30	4	-73	-68%	99%	
DESKTOPS MAC	0	3	-48	-94%	-43%	
LAPTOPS MAC	45	125	-220	-56%	-3%	
CHROMEBOOKS GOOGLE	950	0	650	217%	124%	
TABLETS WINDOWS	0	0	0	N/A	125%	
TABLETS ANDROID	0	0	-9	-100%	-27%	
TABLETS IOS	150	125	-285	-51%	21%	
OTHER DEVICES	0	0	0	N/A	-90%	
ALL COMPUTING DEVICES	1,175	269	27	2%	53%	

COMPUTING DEVICES PER STUDENT



MOBILE DEPLOYMENT

Schools With 1:1 Programs
Where Students Can Take Devices Home (%)



FULL-TIME EQUIVALENT (FTE) TECHNICAL SUPPORT STAFF IN UTAH SCHOOLS

