



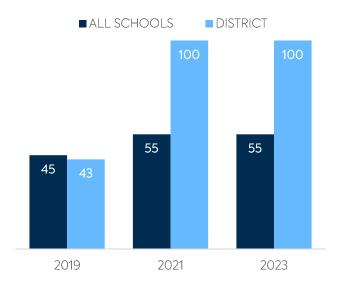
# PARK CITY SCHOOL DISTRICT

# DISTRICT FACTS

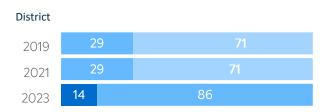
ENROLLMENT4	,271
NUMBER OF SCHOOLS	7
ESTIMATED % OF STUDENTS WITH INADEQUATE HOME INTERNET SERVICE	.0%
% OF STUDENTS RECEIVING REMOTE INTERNET ACCESS SOLUTIONS OR SERVICE	1%

# WI-FI NETWORK COVERAGE

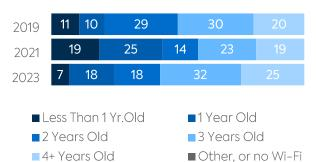
Schools Where All Educational Spaces Have Wi-Fi Access (%)



# AGE OF WI-FI ACCESS POINTS (%)



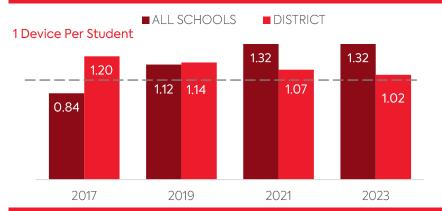
#### All Schools



### COMPUTING DEVICES USED IN SCHOOLS

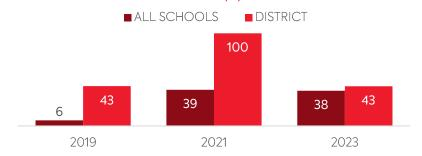
	Student Use	Teacher/ Admin Use	Change in the # of Devices Since 2017	Percent Change Since 2017	Percent Change in All Schools
DESKTOPS   WINDOWS OS	1	10	-38	-78%	-46%
LAPTOPS   WINDOWS OS	48	7	42	323%	99%
DESKTOPS   MAC	0	6	-266	-98%	-43%
LAPTOPS   MAC	3,474	838	-1,020	-19%	-3%
CHROMEBOOKS   GOOGLE	0	0	0	N/A	124%
TABLETS   WINDOWS	0	0	0	N/A	125%
TABLETS   ANDROID	10	0	-1	-9%	-27%
TABLETS   IOS	827	218	77	8%	21%
OTHER DEVICES	0	0	0	N/A	-90%
ALL COMPUTING DEVICES	4,360	1,079	-1,206	-18%	53%

# COMPUTING DEVICES PER STUDENT



# MOBILE DEPLOYMENT

Schools With 1:1 Programs
Where Students Can Take Devices Home (%)



# FULL-TIME EQUIVALENT (FTE) TECHNICAL SUPPORT STAFF IN UTAH SCHOOLS

